Subsidiary Mathematics

for Rwanda Secondary Schools

Teacher's Guide Book 4

Writing Team

Ngezahayo Emmanuel Icyingeneye Pacifique

FOUNTAIN PUBLISHERS www.fountainpublishers.co.ug

Fountain Publishers Rwanda Ltd P.O. Box 6567 Kigali, Rwanda E-mail: fountainpublishers.rwanda@gmail.com sales@fountainpublishers.co.ug; publishing@fountainpublishers.co.ug Website: www.fountainpublishers.co.ug

First printed 2016

All rights reserved; no part of this book may be reproduced, stored in a retrieval system, or transmitted in any form or by means, electronic, mechanical, photocopying, recording or otherwise; without prior written permission from the authors and the publishers.

ISBN: 978-9970-19-366-0

Contents

	Prefaceiv
	General introductionv
	Content mapviii
	Guidance about how to use the Learner's Book (Scheme of work)xvi
	Examples of lesson planxxviii
	Effective tips for brighter learnersxxxv
	Effective tips for slow learnersxxxv
	Extension knowledge and ideas for teachersxxxvi
	Additional activitiesxxxix
	General Methodologyxliii
Unit 1.	Fundamentals of Trigonometry1
Unit 2.	Set of Real Numbers13
Unit 3.	Linear, Quadratic Equations and Inequalities
Unit 4.	Polynomial, Rational and Irrational functions
Unit 5.	Limits of Polynomial, Rational and Irrational functions45
Unit 6.	Differentiation of Polynomial, Rational and Irrational functions 57
Unit 7.	Vector Space of Real numbers67
Unit 8.	Matrices and Determinants of order two71
Unit 9.	Measures of Dispersion75
Unit 10.	Elementary Probability

iii

Preface

To help the teacher to use the Subsidiary Mathematics-Learner's Book S4, that book also has a Teacher's Guide to go with it.

It is for this reason that we developed this teacher's guide to give pieces of advice about teaching particular units. This teacher's guide does not try to explain how to teach the whole subject and also does not turn into a training course for teachers. It gives the general introduction to the new curriculum the differences between the competence-based and knowledge-based approach. It contains guidance for the teacher about teaching the subject and on assessment both formative and summative. This teacher's guide contains some examples of lesson plan and scheme of work.

We hope that this teacher's guide for Subsidiary Mathematics-S4 will help teachers about teaching Subsidiary Mathematics-S4.

General introduction

1 General introduction to the new

The curriculum for Rwandan schools at primary and secondary levels has been changed from knowledge and content bases to competence based (CBE). CBE is of great importance in aligning Rwanda's education to the social and economic demands of society. It also presents answers to concerns about the capability and employability of school graduates.

2 General guidance to teachers

In Subsidiary mathematics-Learner's Book S.4, there are ten units. There are many activities to be done by learners before a new lesson. This will help learners to understand well the lesson.

Teacher must help learners to do those activities. Form groups of atleast six learners and let them do the activities in those groups.

At the end of the lesson, there is a series of exercises which summarise the lesson taught. As a teacher, let the learners do those exercises and correct them on a chalkboard.

Also at the end of each unit, there is a series of exercises which summarise the whole unit.

3 List of equipments needed for the subject

Learners will need geometric instruments for sketching curves and scientific calculators for some calculations.

4 General guidance on assessment both formative and summative

Assessment is the use of a variety of procedures to collect information about learning and instruction. Formative assessment is commonly referred to as assessment for learning, in which the focus is on monitoring a learner's response to and progress with instruction. Summative assessment provides immediate feedback to both the teacher and learner regarding the learning process. Formative and summative assessments contribute in different ways to the larger goals of the assessment process.

The teacher must provide oral or written feedback to learners' discussion or work. For example, a teacher responds orally to a question asked in class; provides a written comment in a response or reflective journal; or provides feedback on learner's work.

At the end of each lesson, the teacher must give to the learners a small evaluation to see if they understood the lesson. Also at the end of the units, the teacher must give the general test which summarises the whole unit. When assessments reflect the stated learning objectives, a well-designed end of unit test provides teachers with information about individual learners (identifying any learner who failed to meet objectives), as well as provides an overall indication of classroom instruction.

Although formative and summative assessments serve different purposes, they should be used ultimately within an integrated system of assessment, curriculum, and instruction. To be effective in informing the learning process, assessments must be directly integrated with theories about the content, instruction, and the learning process and must be valid and reliable for the purposes for which they are used.

5 Guidance on grading and reporting

Academic achievement may be measured in a variety of ways, including compositions, presentations, oral discussion, learner work samples, observations, tests, and the products of projectbased learning activities. Teachers should use the most current summative assessment data when determining achievement marks for the progress report. When determining what marks to use on daily and weekly assignments, remember that these marks should not conflict with the grades on the progress report. Teachers should not use letter grades when marking papers. Some options may include:

- Raw scores or ratios (11/12 correct).
- Written feedback.
- Rubric scores (if using 4, 3, 2, or 1 on papers, there should be guidance as to what these marks mean).

Keep in mind that work that is sent home provides parents with a general impression of how learners are achieving in school but does not provide a complete picture. Other assessment data are collected that encompasses the progress report grade and some of these assessments are not sent home. Communication regarding progress should be ongoing.

Homework can be considered as part of the effort grade, but would not be used to grade academic achievement in elementary school since the function of Homework is to provide practice in skill areas.

Achievement marks will be reported on a 4-point scale and cannot be equated to former guidelines for letter grades. A grade of "4" indicates a high level of achievement; it communicates that a learner has a strong understanding of all the concepts and skills taught for that standard during the quarter and can demonstrate understanding independently and with very few errors. When determining grades for learners, teachers should consider the most current assessment data as evidence of learning. Earlier assessments may no longer be relevant if learners have demonstrated further progress.

Content map

	Unit 1 Fundamentals of trigonometry	Unit 2 Set IR of real numbers
Number of periods	15 + Homework	12 + Homework
Introduction	Trigonometry studies relationship involving lengths and angle of a triangle. Trigonometry is really relevant in our day to day activities. In this unit, we will see how we can use this to resolve problems we might encounter.	Powers are a convenient way of writing multiplications that have many repeated factors. An expression that has a square root, cube root, etc is called a radical expression. A logarithm is the power to which a number must be raised in order to get some other number. In finance and business logarithms can be useful for calculating compound interest.
Classroom organisation	Whole class orientation; then working in groups.	Whole class orientation; then working in groups.
Equipment required	 Note books and pens Manila papers and markers Instruments of geometry Scientific calculator 	 Note books and pens Manila papers and markers Instruments of geometry Scientific calculator
Activities	Group work, Practical, home work and research	Group discussion, pairing and home work
Competences practiced	Team work.Creativity.Research.	Team work, data analysis.
Language practice	Discussion in group, presentation of findings.	Presenting result obtained in activities.
Vocabulary acquisition	Trigonometry.Radian.Grade.	Logarithm.
Study skills	Descripture, drawing	Writing a power in factor form.Find the absolute value of a real number.
Revision	Revision exercises provided.	Revision exercises provided.
Assessments	Formative assessments.Summative assessments.	Formative assessments.Summative assessments.

The following table summarises every unit in Learner's Book.

	Unit 1 Fundamentals of trigonometry	Unit 2 Set IR of real numbers	
 Define sine, cosine, and tangent (cosecant, secant and cotangent) of any angle – know special values, Convert radians to degree and vice versa. Differentiate between complementary angles, supplementary angles and coterminal angles. Use trigonometric identities. Apply trigonometric formulae in real world problems. 		 Define a power, an exponential, a radical, a logarithm, the absolute value of a real number. Illustrate each property of a power, an exponential, a radical, a logarithm, the absolute value of a real number. Use logarithm and exponentials to model simple problems about growth, decay, compound interest, magnitude of an earthquake 	
	Unit 3 Linear, quadratic equations and inequalities	Unit 4 Polynomial, rational and irrational functions	
Number of periods	12 + Homework	9+ Homework	
Introduction	An equation is statement that the values of two mathematical expressions are equal while an inequality is a statement that the values of two mathematical expressions are not equal. A quadratic equation is an equation of degree 2, means that the highest exponent is 2. There are many financial decisions we make everyday based on how much we earn, less all our expenses, then we say we can spend up to x on a new purchase or you put x in a savings account, or something else. These are all inequalities. Quadratics equations and inequalities are useful in calculating areas, figuring out profits, finding speeds, athletics	A polynomial is an expression that can have constants, variables and exponents that can be combined using addition, subtraction, multiplication and division. Polynomials are used to describe curves of various types; people use them in the real world to draw graph curves.	

	Unit 3 Linear, quadratic equations and inequalities	Unit 4 Polynomial, rational and irrational functions
Classroom organisation	Whole class orientation; then working in groups.	Whole class orientation; then working in groups.
Equipment required	 Note books and pens Manila papers and markers Instruments of geometry Scientific calculator 	Note books and pensInstruments of geometryScientific calculator
Activities	Group discussion, home work and research	Group discussion, class or home work and research
Competences practiced	Calculation and creativity.	Creativity, data analysis, communication skills.
Language practice	Communication skills.	Presenting result obtained in activities.
Vocabulary acquisition	Parameter, roots, discriminent.	
Study skills	Calculation, solving, discussion, explanation,	Solving, modelling and creativity.
Revision	evision Revision exercises provided.	
Assessments	Formative assessments.Summative assessments.	Formative assessments.Summative assessments.
	 Solve linear or quadratic equation. Discuss the solution of parametric equation of the first degree or second degree. Solve linear or quadratic inequality. Discuss the solution of parametric inequality of the first degree. Solve a system of linear or quadratic equations Use equations and inequalities to solve word problems. Apply equations and inequalities in real life problems. 	 Factorisation of polynomials. Generalities on numerical functions. Application of rational and irrational functions.

	Unit 5 Limits of polynomial, rational and irrational functions	Unit 6 Differentiation of polynomials, rational and irrational functions
Number of periods	9 + Homework	9+ Homework
Introduction	The limit of a function is a fundamental concept in calculus and analysis concerning the behaviour of that function near a particular point. Limits are also used to find the velocity and acceleration of a moving particle.	Calculus is concerned with things that do not change at a constant rate. The values of the function called the derivative will be that varying rate of change. Derivatives are met in many engineering and science problems, especially when modeling the behaviour of moving objects.
Classroom organisation	Whole class orientation; then working in groups.	Whole class orientation; then working in groups.
Equipment required	 Note books and pens Manila paper and markers Instruments of geometry Scientific calculator 	 Note books and pens Manila paper and markers Instruments of geometry Scientific calculator
Activities	Group discussion, homework and research	Group discussion, practical, homework and research
Competences practiced	Use limits of a function in daily life.	Use derivative in daily life.
Language practice	Presenting result obtained in activities.	Presenting result obtained in activities.
Vocabulary acquisition	Limit. Asymptote.	Derivative.
Study skills	Analysis, explanation, discussion.	Finding limit of a function, explanation, calculation, creativity.
Revision	Revision exercises provided.	Revision exercises provided.
Assessments	Formative assessments.Summative assessments.	Formative assessments.Summative assessments.
Learning outcomes	Concepts of limits.Indeterminate cases.Applications.	 Concepts of derivative of a function. Rules of differentiation. Apply the concepts of and techniques of differentiation to model, analyze and solve rates or optimization problems in different situations.

Subsidiary Mathematics For Rwanda Secondary Schools Teacher's Book 4

	Unit 7 Vectors space of real numbers	Unit 8 Matrices and determinants of order 2
Number of periods	6+ Homework	9+ Homework
Introduction	A vector space (also called a linear space) is a collection of objects called vectors, which may be added together and multiplied by numbers, called scalars in this context. To put it really simple, vectors are basically all about directions and magnitudes. These are critical in basically all situations.	A matrix is a rectangular arrangement of numbers, expressions, symbols which are arranged in rows and columns. Matrices play a vital role in the projection of a three dimensional image into a two dimensional image. Matrices are used for taking seismic surveys.
Classroom organisation	Whole class orientation; then working in groups.	Whole class orientation; then working in groups.
Equipment required	 Note books and pens Manila paper and markers Instruments of geometry Scientific calculator 	Note books and pensScientific calculator
Activities	Group discussions, practical, class or home work and research	Group discussions, homework and research
Competences practiced	Vector space in daily life.	Use matrices in daily life.
Language practice	Presenting result obtained in activities.	Presenting result obtained in activities.
Vocabulary acquisition		Logarithm.
Study skills	Calculation, analysis.	Calculus, analysis and creativity.
Revision	Revision exercises provided.	Revision exercises provided.
Assessments	Formative assessments.Summative assessments.	Formative assessments.Summative assessments.

	Unit 7 Vectors space of real numbers	Unit 8 Matrices and determinants of order 2
Learning outcomes	 Define and apply different operations on vectors. Define linear combination of vectors. Find the norm of a vector. Calculate the scalar product of two vectors. Calculate the angle between two vectors. Apply and transfer the skills of vectors to other area of knowledge. Unit 9 Measures of dispersion 	 Concepts of matrices. The inverse of a matrix of order 2. Operations on matrices of order 2. Determine the matrix of a linear transformation in 2D. Construct the matrix of the inverse of an isomorphism of IR2. The matrix of geometric transformation in 2D. Unity 10 Elementary probability
Number of periods	7 + Homework	21+ Homework
Introduction	The word dispersion has a technical meaning in statistics. The average measures the centre of the data. It is one aspect observations. The study of dispersion is very important in statistical data.	Probability is a common sense for scholars and people in modern days. It is the chance that something will happen-how likely it is that some event will happen. Some applications of the probability theory are character recognition, speech recognition, opinion survey, missile control, seismic analysis
Classroom organisation	Whole class orientation; then working in groups.	Whole class orientation; then working in groups.
Equipment required	 Note books and pens Manila paper and markers Instruments of geometry specifically a ruler Scientific calculator 	 Note books and pens Instruments of geometry ruler Scientific calculator
Activities	Group discussions, class or home work and research	Group discussions, practical, class or home work and research
Competences practiced	Use measures of dispersion when interpreting data.	Use combinatorial analysis in daily life. Use probability in game theory.

	Unit 9 Measures of dispersion	Unity 10 Elementary probability	
Language practice	Presenting result obtained in activities.	Presenting result obtained in activities.	
Vocabulary acquisition	Variance. Standard deviation. Coefficient of variation.	 Combinatorial Arrangement Permutation Combination Event 	
Study skills	Calculation, analysis and interpretation of result.	Counting, critical thinking, explanation, creativity and interpretation.	
Revision	Revision exercises provided.	Revision exercises provided.	
Assessments	Formative assessments.Summative assessments.	Formative assessments.Summative assessments.	
Learning outcomes	 Determine measures of dispersion. Variance. Standard deviation (including combined set of data). Coefficient of variation. Apply and explain the standard deviation as the more convenient measure of the variability in the interpretation of data. 	 Construct Pascal's triangle. Distinguish between permutations and combinations. Determine the number of permutations and combinations of "n" items, "r" taken at a time. Determine the sample space of 	

xv

Guidance about how to use the Learner's Book (Scheme of work)

Unit plan/ scheme of work 1

Academic year:

Term: One

Subject: MATHEMATICS

Teacher's name:

Dates & number of lessons (periods) in a week		Units + Key Unit competences	Lessons + evaluation
	From/(Mon) to/(Friday)	Unit 1 Fundamentals of trigonometry	Angle and its measurements
1	3 periods	No. of lessons:15	Unit circle
2	From/(Mon) to/(Friday)	Key unit competence: Use the trigonometric concepts and formulas to solve related	Trigonometric ratios
	3 periods	problems in Physics, Air navigation, Water navigation, bearings, Surveying,	Evaluation 1
	From/(Mon)	Learner's Book pages	Trigonometric identities
3	to/(Friday)	1-34	Evaluation 2
	3 periods		
	From/(Mon)		Triangles and applications:
4	to∕(Friday)		Bearing
	3 periods		
	From/(Mon)		• Air
5	to/(Friday)		Navigation
	3 periods		Inclined plane
	From/(Mon)	Unit 2	Absolute value and its properties
	to/(Friday)	Set of real numbers	
6	3 periods	No. of lessons:12	Evaluation 1

School:

Class + Combination: S.4:

Learning objectives	Teaching methods & techniques + Evaluation procedures	Resources & references	Observa- tions
 Convert radians to degree and vice versa, Represent graphically sine, cosine and tangent, functions and, together with the unit circle. Define sine, cosine, and tangent (cosecant, secant and cotangent) of any angle and know special values. 	 Group discussions Questioning Research Team work 	 Text books Internet Local environment Charts ICT Tools 	
 Use trigonometric identities			
Use trigonometry, including the sine and cosine rules, to solve problems involving triangles			
 Determine the restrictions on the variables in rational and irrational expressions	 Group discussions Questioning Research Team work 	- Text books - Internet - Local environment - ICT Tools	

	From/(Mon)	Key unit competence:	Powers and radicals
	to/(Friday)	Think critically to understand	
	to/(i hudy/	and perform operations on the	Evaluation 2
	3 periods	set of real numbers	
7	o periodo		
	From/(Mon)	Learner's Book pages	Decimal Logarithms
_	to/(Friday)	33-48	
8			Evaluation 3
	3 periods		
	From/(Mon)		Properties and applications.
	to/(Friday)		
9			
	3 periods		
	From/(Mon)	Unit 3	Equations and inequalities in one
	to/(Friday)		unknown
10		Linear, quadratic equations	
	3 periods	and inequalities	Evaluation 1
	From/(Mon)	No. of lessons:12	Simultaneous equations in two
11	to/(Friday)		unknowns
	0 m a mia da		Fuckation 2
	3 periods		Evaluation 2
	From/(Mon)	Key unit competence:	Applications:
	to/(Friday)	Model and solve algebraically	Economics (Problems about
12	3 periods	or graphically daily life problems using linear equations or	supply and demand analysis,
12	5 perious	inequalities)
		Learner's Book pages	
		49-104	
			SUMMATIVE
			EVALUATION

 Illustrate each property of a power, an exponential, a radical, a logarithm, the absolute value of a real number Use logarithm and exponentials to model simple problems about growth, decay, compound interest, magnitude of an earthquake 			
 List and clarify the steps in modeling a problem by linear equations and inequalities. 	 Group discussions Questioning Research Team work 	 Text books Internet Local environment Charts ICT Tools 	
 Solve linear equations and simultaneous equations on a graph paper. 			
 Appreciate, value and care for situations involving to linear, quadratic equations and inequalities in daily life situation. 			

Unit plan/ scheme of work 2

Academic year: Subject: MATHEMATICS

Term: TWO

Teacher's name:

Dates a	& number of lessons	Units	Lessons	
(period	ls) in a week	+	+	
		Key unit competences	Evaluation	
1	From/(Mon) to/(Friday) 3 periods	Unit 3 Linear, quadratic equations and inequalities(cont.)	 Applications: Physics (Linear motions, electric circuits, projectile motions,). Chemistry (Balancing equations,) Masonry (Arched shape) 	
2	From/(Mon) to/(Friday) 3 periods	Unit 4 Polynomial, rational and irrational functions No. of lessons:9	 Generalities on numerical functions: Definitions Domain and range of a function. Evaluation 1 	
3	From/(Mon) to/(Friday) 3 periods	Key unit competence: Use concepts and definitions of polynomial, rational and irrational functions to determine the domain of polynomial, rational and irrational functions and represent them graphically in simple cases	Parity of a function (odd or even). Evaluation 2	
4	From/(Mon) to/(Friday) 3 periods	Learner's Book pages 103-136	Graphical representation of linear and quadratic functions and their use and interpretation in Economics, Physics Evaluation 3	
5	From/(Mon) to/(Friday) 3 periods	Unit 5 Limits of polynomial, rational and irrational functions No. of lessons:9	Concepts of limits Evaluation 1	

School:

Class + Combination: S4:

Learning objectives	Teaching methods & techniques + evaluation procedures	Resources & references	Observations
 Appreciate, value and care for situations involving to linear, quadratic equations and inequalities in daily life situation. 	 Group discussions Questioning Research Team work 	 Text books Internet Local environment Charts ICT Tools 	
Determine the domain and range of a function.	 Group discussions Questioning Research Team work 	 Text books Internet Local environment Charts ICT Tools 	
Find whether a function is even, odd, or neither.			
Analyse, model and solve problems involving linear or quadratic functions and interpret the results.			
 Calculate limits of certain elementary functions. Removing indeterminate forms. 	 Group discussions Questioning Research Team work 	 Text books Internet Local environment Charts ICT Tools 	

6	From/(Mon)	Key unit competence:	Indeterminate cases:
	to∕(Friday)	Evaluate correctly limits of	∞ 0 ∞
		functions and apply them to solve	$\left \frac{\infty}{\infty}, \frac{0}{0}, \infty - \infty, 0 \cdot \infty \right $
	3 periods	related problems	Evaluation 2
7	From/(Mon)	Learner's Book pages 133-192	Applications:
	to∕(Friday)		 Continuity of a function at a
			point or on interval I
	3 periods		Asymptotes
			Evaluation 3
8	From/(Mon)	Unit 6	Concepts of derivative of a
	to/(Friday)		function
		Differentiation of polynomials, rational and irrational functions	
	3 periods	and their applications	Evaluation 1
9	From/(Mon)	No. of lessons:9	Rules of differentiation
	to∕(Friday)		
			Evaluation 2
	3 periods		
10	From/(Mon)	Key unit competence:	Applications of differentiation
	to/(Friday)	Use the gradient of a straight line	Evaluation 3
		as a measure of rate of change	
	3 periods	and apply this to line tangent and normal of curves in various.	
		Learner's Book pages 193-242	
11	From/(Mon)	Unit 7	Dot product and properties
	to/(Friday)	Vectors space of real numbers	Modulus or Magnitude of
		vectors space of real numbers	vectors
	3 periods	No. of lessons:6	Evaluation 1
12		Key unit competence:	Angle between two vectors
		Use concepts of vectors in 2D to	
		solve related problems such as	Applications
		distance, angles	
		Learner's Book pages 243-252	
			SUMMATIVE
			EVALUATION

xxii

	1		
 Solve problems involving continuity 			
Use the concepts of limits to calculate the asymptotes to the rational functions.			
Evaluate derivatives of functions using the definition of derivative.	 Group discussions Questioning Research Team work 	-Text books - Internet -Local environment - Charts - ICT Tools	
 Evaluate derivative using rules of derivative. 			
Use first principles to determine the gradient of a straight line at a point.			
 Calculate the scalar product of two vectors. Find the magnitude of a vector. 	 Group discussions Questioning Research Team work 	 Text books Internet Local environment Charts ICT Tools 	
 Determine the angle between two vectors Apply and transfer the skills of vectors to other area of knowledge. 			

Unit plan/ scheme of work 3

Academic year: Subject: Mathematics

Term: Three

Teacher's name:

Dates &	number of	Units	Lessons	
lessons		+	+	
(periods) in a week		Key unit competences	evaluation	
1	From/(Mon) to/(Friday) 3 periods	Unit 8 Matrices of and determinants of order 2 No. of lessons:9 Key unit competence: Use matrices and determinants of order 2 to solve other related problems such as organisation of data in a shopping, in Cryptography, in Physics (problems about quantum or circuits), Learner's Book pages 253-267	Definition of matrix Operations on matrix of order 2: - Equality of matrices - Addition - Multiplication by a scalar - Multiplication of matrices - Transpose of a matrix Evaluation 1	
2	From/(Mon) to/(Friday) 3 periods		 Determinant and inverse of a square matrix Determinant and properties Evaluation 2 	
3	From/(Mon) to/(Friday) 3 periods		 Inverse of a square matrix Applications Evaluation 3 	
4	From/(Mon) to/(Friday) 3 periods	Unit 9 Measures of dispersion No. of lessons: 6	 Variance Standard deviation Evaluation 1 	

School: Class + Combination: S4:

Observations Learning objectives **Teaching methods & Resources &** techniques + references evaluation procedures • Define the order of a matrix. - Group discussions - Text books • Define operations on matrices - Questioning - Internet of order 2. - Research -Local • Perform operations on - Team work environment matrices of order 2. - ICT Tools Show that a square matrix of order 2 is invertible or not. Determine the inverse of a matrix of order 2 Use matrices to solve problems. - Group discussions -Text books • Determine variance • Determine standard deviation - Questioning -Internet - Research -Local - Team work environment - ICT Tools

5	From/(Mon) to/(Friday) 3 periods	Key unit competence: Extend understanding, analysis and interpretation of data arising from problems and questions in daily life to	 Coefficient of variation Applications Evaluation 2
		include the standard deviation. Learner's Book pages 269-282	
6	From/(Mon) to/(Friday)	Unit 10	Counting techniques:Venn diagram
	3 periods	Elementary probability No. of lessons: 21	 Tree diagrams Contingency table Evaluation 1
7	From/(Mon) to/(Friday) 3 periods	Key unit competence: Use combinations and permutations to determine probabilities of occurrence of an event.	 Multiplication principles Arrangement and Permutations Evaluation 2
8	From/(Mon) to/(Friday) 3 periods	Learner's Book pages 283-334	Combinations Evaluation 3
9	From/(Mon) to/(Friday) 3 periods		
10	From/(Mon) to/(Friday) 3 periods		Concepts of probability Evaluation 4
11	From/(Mon) to/(Friday) 3 periods		Properties and formulae Evaluation 5
12	From/(Mon) to/(Friday) 3 periods		SUMMATIVE EVALUATION

 Determine coefficient of variation Use measures of dispersion in data analysis. 			
solve related problems. solve problems involving	 Group discussions Questioning Research Team work 	- Text books - Internet - Local environment - ICT Tools	
Determine the number			
of permutations and combinations of "n" items, "r" taken at a time. Use properties of combinations for finding coefficients in Pascal's triangle.			
Use and apply elementary properties of probability to calculate the number possible outcomes of occurring event under equally likely assumptions.			

Examples of lesson plan

Example 1
Academic year:
School:
Teacher's name:

Term: TWO Subject: Mathematics Class + Combination: S4.....

Term	Date	Subject	Class	Unit N°	Lesson Nº	Duration	Class size
2		Mathematics		4		40 minutes	
Type of specia	I educationa	al needs and nu	mber of lear	ners			
4 low vision le	arners. To a	vail big printed	documents a	and facilitate	these learne	rs. Avoid ma	king a
group of low v	ision only ot	herwise it can b	e considere	d as segrega	tion.		
5 Gifted learne	ers: to encou	arage them to e	xplain, to ea	ch other and	help their cla	assmates.	
Topic area:		ANALYSIS					
Sub-topic area	a:	FUNCTIONS					
Unit title		POLYNOMIAL, RATIONAL AND IRRATIONAL FUNCTIONS					
Key Unit Com	petence:	Use concepts and definitions of polynomial, rational and irrational functions to determine the domain of polynomial, rational and irrational functions and represent them graphically in simple cases					
Title of the les	son	Domain of definition of a polynomial and a rational function.					
Instructional of	bjective	Given polynomial function or irrational function, the learner should be able to determine their domain of definition accurately.					
Plan for this C	lass	Location: Classroom					
		Learners are organized into groups of 6 and they have to do activity 3 in their groups.					vity 3 in
Learning Mate	erials	Calculator					
References		Learner's Bool	(

Description of teaching and learning activity

In groups of 6, learners will do activity 3 and each group will report the result to the class. At the end of the lesson, an assignment to be discussed as an activity of the next lesson "Finding domain of definition of irrational function" will be gven to the learners.

Timing for each step	Teacher's activities	Learners' activities	Competences and cross cutting issues to be addressed
Introduction 5 minutes	Ask questions on previous lesson. Question: Give three examples of; 1. polynomial function 2. rational function	Respond to questions on the chalkboard Answers: Answers may vary. Ex: 1. $f(x) = x+1$ $g(x) = x^2 + 3x - 3$ $g(x) = x^2 + 3x - 3$ 2. $f(x) = \frac{x+1}{3x+1}$ $g(x) = \frac{x^2 + 3x - 3}{x-2}$ $h(x) = \frac{(x-4)^4}{x}$	Students are developing communication skills when they are explaining and sharing ideas
Body of the lesson 10 minutes	Step 1: Form groups of at least 6 learners each Request the learners to do activity 3 in their groups Goes round to check the progress of the discussion, and intervenes where necessary.	In their groups, learners will do activity 3 in Learner's Book page 177	Cooperation and interpersonal management developed through working in groups Communication: learners communicate and convey information and ideas through speaking when they are presenting their work.

5 minutes	Step 2:		
	Request a reporter from each group to present the work on the chalkboard.	Reporter represents the work. Learners interact through questions and comments. Answers: 1. No value 2. O 3. 1	Self confidence: learners will gain self confidence competence when they are presenting their work
2 minutes	Step 3: Capture the main points from the presentation of the learners and summarise them as follows: Given that $f(x)$ is polynomial, then the domain of definition is the set of real numbers. That is $Domf = \mathbb{R}$ Given that $f(x) = \frac{g(x)}{h(x)}$ where $g(x)$ and $h(x)$ are polynomials, then the domain of definition is the set of real numbers excluding all values where the denominator is zero. That is $Domf = \{x \in \mathbb{R}: h(x) \neq 0\}$	Take notes in their note books.	The fact of being convinced without fighting peace, education and values are developed too.
Conclusion			
3 minutes	Request learners to give the main points of the learmed lesson Request learners to do exercises 3	Summarize the learned lesoon	
7 minutes	Request learners to do exercises 3 in their respective groups. Goes round to check the progress of the discussion, and intervenes where necessary.	Work in groups	

Introduction

5 minutes	Request some learners to answer	Do exercises on chalkboard.	
	to the questions in exercises 3 on		
	chalkboard.		
	Ensures that the learners understood		
	the learned lesson and decide to		
	repeat the lesson or to continue with		
	new lesson next time.		
3 minutes	Give to the learners an individual	Do the given quiz individually.	
	evaluation (quiz).		
	Lead into next lesson		
	Give to the learners the the		
	homework which will be an activity		
	for the next lesson		

Example 2

Academic year:
School:
Teacher's name:

Term: THREE Subject: MATHEMATICS Class + Combination: S4.....

Term	Date	Subject	Class	Unit N°	Lesson Nº	Duration	Class size
3		Mathematics		8		40 minutes	
Type of Specia	Type of Special Educational Needs and number of learners						
Two slow le	Two slow learners: Creation of a fun environment and relate new concepts with previous one.						
Four talented learners: To encourage them to do their own research and learned lesson or lesson to be							
learned next time and explain to each other.							
Topic area:		Linear algebra					
Sub-topic area	a:	Linear transformation in 2 dimensions.					
Unit title		Matrices and determinants of order 2.					
Key Unit Competence:		Use matrices and determinants of order 2 to solve other related problems					
		such as organization of data in a shopping, in Cryptography, in Physics					
		(problems about quantum or circuits), …					
Title of the les	son	Inverse of matrix					
		c calculator	calculator and matrix of order two, the learner should				
objective		be able to find the inverse of matrix of order two accurately.					
Plan for this C	lass	Location: Classroom					
	Learners are organized into groups of 6 and they have to do activity 2			2			
		Learner's Book page 263 in their groups.					
Learning Mate	erials	Calculator					
References Learner's Book							

Description of teaching and learning activity

In groups of 6 learners, each group will do the activity 2 and will report the result to the class. At the end of the lesson, they are given an assignment to be discussed as an iactivity of the next lesson "Solving simultaneous equations".

Timing for each step	Teacher's activities	Learners' activities	Competences and cross cutting issues to be addressed
Introduction 5 minutes	Ask questions on previous lesson. Question: Find the following determinants 1. $\begin{vmatrix} 11 & 0 \\ 6 & 3 \end{vmatrix}$ 2. $\begin{vmatrix} 6 & -2 \\ 1 & 3 \end{vmatrix}$ 3. $\begin{vmatrix} 4 & 2 \\ 2 & 1 \end{vmatrix}$ 4. $\begin{vmatrix} 3 & 5 \\ 6 & 5 \end{vmatrix}$	Respond to questions on the chalkboard. Answers: 1. 27 2. 20 3. 0 415	Students are developing communication skills when they are explaining and sharing ideas.
Body of the lesson 10 minutes	Step 1: Form groups of at least 6 learners each Request the learners to do activity 2 in their groups. Goes round to check the progress of the discussion, and intervenes where necessary.	In their groups, learners will do activity 2 in Exercise books.	Cooperation and interpersonal management developed through working in groups

Introduction

10 minutes	Step 2:	Reporter represents	
	Rerter from each group to	the work.	
	present the work on the	Learners interact	
	chalkboard.	through questions and	
		comments.	
		Answers:	
		$\bullet \begin{pmatrix} 3 & -2 \\ -6 & 10 \end{pmatrix}$	
		=30-12=18	
		• $\frac{1}{18} \begin{pmatrix} 3 & -2 \\ -6 & 10 \end{pmatrix}$	
5 minutes	Step 2:	Reporter represents	Communication: learners
	Request a reporter from each	the work.	communicate and convey
	group to present the work on	Learners interact	information and ideas
	the chalkboard.	through questions and	through speaking when
		comments.	they are presenting their
		Answers:	work.
		1(3 - 2)	
		$\frac{1}{18} \begin{pmatrix} 3 & -2 \\ -6 & 10 \end{pmatrix}$	Self confidence: learners
			will gain self confidence competence when they
		The product is	are presenting their work
		$\begin{pmatrix} 1 & 0 \end{pmatrix}$	1 0
		$\begin{pmatrix} 1 & 0 \\ 0 & 1 \end{pmatrix}$ which is	
		the identity matrix	
2 minutes	Step 3:		
	Capture the main points	Take notes in their	
	from the presentation of the	note books.	
	learners and summarise them		
	as follows:		
	Consider the following matrix		
	(a, c)		
	$A = \begin{pmatrix} a & c \\ b & d \end{pmatrix}$		
	1		I

	The inverse of A is		
	$A^{-1} = \frac{1}{\det A} \begin{pmatrix} d & -c \\ -b & a \end{pmatrix}$	_	
Conclusion	If the determinant is zero, the	summarize the	
3 minutes	matrix has no inverse.	learned lesson	
	Request learners to give the		
	main points of the learned		
	lesson	Work in groups	
7 minutes			
	Request learners to do		
	exercises 2 in their respective		
	groups		
	Goes round to check the		
	progress of the discussion,		
	and intervenes where		
	necessary.	Do exercises on	
5 minutes		chalkboard.	
	Request some learners to		
	answer to the questions in		
	exercises 2 on chalkboard.		
	Ensures that the learners		
	understood the learned		
	lesson and decide to repeat		
	the lesson or to continue with		
	new lesson next time.	Do the given quiz	
3 minutes		individually.	
	Give to the learners an		
	individual evaluation (quiz).		
	Lead into next lesson		
	Give to the learners the the		
	homework which will be an		
	activity for the next lesson		

Effective tips for brighter learners

The teacher must encourage learners to;

- explain to each other as best as they can on the lesson learned.
- have an exercise book, Homework book and note book.
- 3. have geometric instruments and scientific calculator.
- worked exercises and Homework and check their answers to gain practice with every lesson.
- 5. do their own research on learned lessons or lessons to be learned next time.

Effective tips for slow learners

Mathematics may be challenging for a slow learner, but not impossible. Slow learners also want to learn mathematics, but due to lack of learning ability they are not able to learn faster. The following are some techniques which can help slow learners:

- Slow learners need more time to understand any problem or to find out the answer. Give extra time to slow learners. This will increase their confidence. Do not pressurise learners to perform on time beyond their ability. This will only decrease confidence.
- 2. Slow learners need extra attention. With a small learner's group, you can effectively respond to each learner.
- Environment is more potent than willpower. Create a fun environment for learners. Use new learning techniques, especially for slow learners. Teacher can provide mathematics games and activities to learners.
- 4. Build a helpful environment for learners. Encourage learners to ask questions and let them feel free to ask for any help.
- 5. Most of the slow learners face difficulty to understand the

new concepts. Try to relate the new concepts with previous concepts. This will help them to catch the new concepts relatively fast.

- 6. One of the best ways to teach maths to all learners is to explain its concepts using real life examples.
- 7. Whenever possible, provide opportunities to show them their work. Let the learners teach you about mathematics. This will help learners to reduce mathematics fear.
- Because slow learners need more time to understand the concepts, frequent reviewing can help them out. Reviewing mathematics concepts time to time will allow them to master the maths concepts.
- 9. Slow learners tend to have lack of confidence, if you pressurise them for time management or anything, this will only reduce their confidence.
- 10. Slow learners tend to have low confidence. Low confidence impedes anyone's learning ability. If you reward them time to time, this will help them to raise their confidence.

Extension knowledge and ideas for teachers

The following are the most important principles in mathematics teaching.

Principle 1: Let it make sense

Let us strive to teach for understanding of mathematical concepts and procedures, the "why" something works, and not only the "how".

The "how" something works is often called procedural understanding; the learner knows how to work or solve a linear equation. It is often possible to learn the "how" mechanically without understanding why something works. Procedures learned this way are often forgotten very easily.

The relationship between the "how" and the "why" - or between

procedures and concepts - is complex. One doesn't always come totally before the other, and it also varies from learner to learner.

Try alternating the instruction; teach how to solve a linear equation, and let the learner practice. Then explain why it works.

As a teacher, don't totally leave a topic until the learner knows both "how" and understands the "why".

The teacher can often test a learner's understanding of a topic by asking him/her "Tell me an example of where linear equation is used in daily life."

Principle 2: Remember the goals

Teacher must:

- S cover the curriculum by the end of school year.
- Make sure the learners have a lot formative and summative assessments.

Generally, teacher must:

- In the learners to understand information around us.
- prepare learners for further studies in mathematics.
- Iet learners see some beauty of mathematics and learn them to like it.

Principle 3: Know tools

First of all, of course comes a black or white board or paper — something to write on, then we have pencils, compass, protractor, ruler, eraser.... and the book the teacher is using.

Then we have computer software, interactive activities, animated lessons and such. There are workbooks, fun books, work texts, books, and online tutorials.

The teacher has to start somewhere, probably with the basics, and then add to his/ her "toolbox" little by little as you have opportunity. It's important to learn how to use any tool that the teacher might acquire.

Basic tools:

- The board and/or paper to write on. Essential. Easy to use.
- The learners' book and teacher's guide.
- The extras:
- S Computer and projector.

Internet connection.

If a computer lab is available at the school, the teacher can show the learners how ICT is used in mathematics. For example;

- writing mathematical expression using Microsoft Office Word or other software tools like Math-Type.
- sketching a function in Cartesian plane using Microsoft Office Excel.
- Idetermine the mean, standard deviation, variance,... of a set of data using Microsoft Office Excel formulas.
- finding the limit and derivative of a function using MATLAB software...

Principle 4: Living and Loving Mathematics

Mathematics teachers have to ensure that they;

- Solution use maths often in daily life.
- Iike mathematics.
- Iove mathematics.
- In a set the set of the set of

Some ideas for the teacher:

- Iet it make sense. This alone can usually make quite a difference and learners will stay interested.
- read through some fun maths books. Get to know some interesting maths topics besides just schoolbook arithmetic. There are lots of story books (maths readers) that teach maths concepts.
- consider including some maths history if you have the time.
- when you use maths in your daily life, explain how you're doing it, and include the children if possible. Figure it out together.

Additional activities

Research activities

Activity 1

Make research in advance in the library about Sets of numbers (natural numbers, integers, rational numbers and irrational numbers).

Activity 2

Discuss the importance and necessity of linear equations and inequalities and how it takes place in the trade.

Activity 3

Discuss the importance and necessity of a quadratic equation and a quadratic inequality and how it takes place in Finance problems, Economics problems, Physics.

Activity 4

Model or interpret the problems related to polynomial functions.

Activity 5

Make research about the importance and use of matrices for example in Physics, Economics, Entrepreneurship, Sports, ..., and report the findings.

Activity 6

Use the letters from your proper words and create your own words, e.g: use letters of "MISSISSIPI", without prior instructions, to create news words.

Other activities

Activity 7

Place the sixteen squares in an envelope. Divide learners into groups (groups of three work well). Give each group an envelope of squares, and instruct them to match equivalent expressions to create one large square, lining up equivalent values.

Learners will review and learn common equivalents and will be better prepared to deal comfortably with trigonometric functions in more advanced studies. If a group seems to be having difficulty, suggest identifying one of the corner squares to get started.

Activity 8

Imagine that you have boarded an airplane. The rows are numbered from 1 to 30, and there are six seats per row, three on each side of the isle. Seats in each row are labeled A through F. Using that information,

- a) How many seats are in the airplane?
- b) What are your chances of sitting in row number 7?
- c) What are your chances of sitting in a window seat?
- d) What are your chances of sitting in an "A" seat?
- e) What are your chances of sitting in an even-numbered row?

Learners will be better prepared to deal comfortably with combinatorial.

Activity 9

Learners are given a task of sitting 3 men and 4 women at random in a row. In groups, they discuss about the probability that all the men are seated together then they give feedback.

Learners will be better prepared to deal comfortably with probability.

Activity 10

Imagine you are a professional mathematician and you are working on developing a mathematical model to describe the dynamics of a City. You first have to identify all the variables (quantities that vary) and constants (quantities that stay the same) playing a role in that City.

Make a list of all the 'players' or 'elements' in this setting. Some examples are: the car park, the hawkers or the number of shops on the first floor.

Listed below are some more examples of 'players' or 'elements' in this context. Between this list and your own examples, decide which are variables (with quantities that vary) and which are constants (with quantities that stay the same). Will any of these be both? If so, what would this depend on?

Consider the number of:

- police women and men who work at the police department that is in charge of security at the complex.
- O car parks.
- people employed by the municipal corporation that is in charge of civic maintenance of the complex.
- parking lot attendants.
- hawkers.
- escalators.
- Shop owners whose shop is on the first floor.
- restaurant owners on the ground floor.
- electricity supply companies.
- visitors who desire to purchase a laptop.

Identify variables and constants in the real-life situation of the City.

Learners will be better prepared to deal comfortably with linear equations.

Activity 11

The following equations each show the relationship between household income per week (x) and household expenditure on a particular good per week (y):

- 1. y = 100 + 0.3x
- 2. y = 200 0.15*x*
- 3. y = 25
- 4. y = -200 + 0.05x

Answer the following questions relating to equations (1)-(4).

- a) What are these equations called by Economists?
- b) To what sort of good do you think that each equation relates? Explain your answers.
- c) In each case, calculate weekly expenditure on the good for a household earning 1000 per week.
- d) In each case, where applicable, find the income level at which expenditure equals zero.

Learners will be better prepared to deal comfortably with linear equations.

Activity 12

Draw a square on board or paper, and draw one diagonal into it. Make the sides of the square to be, say, 5 units. Then make the picture to be a right triangle by wiping out the two sides of square. How can you find the length of the longest side of the triangle?

Learners will be better prepared to deal comfortably with quadratic equations.

General Methodology

Follow the following three steps when teaching any lesson.

Introduction

Reviews previous lesson through asking the learners some questions. If there is no previous lesson ask them pre-knowledge questions on the day lesson.

Body of the lesson

Give an activity to learners that will be done in groups or individually. Invite one or more groups for presentation of their work to other groups. If the activity is individual ask one or more learners to present his/her work to others. After activities capture the main points from the presentation of the learners and summarize them.

Conclusion

Ask learners what did they learn in day lesson. Request learners to do exercises in their respective groups. Request learners to correct exercises on chalkboard and give them individual evaluation. Remember to give homework to the learners. Give them two home works: one for the lesson of the day and another which will be activity for the next lesson. ____| | ____

|____

Unit 1

Fundamentals of Trigonometry

Aim

Use trigonometric circle and identities to determine trigonometric ratios and apply them to solve related problems.

Objectives

By the end of this unit, the learners will:

- Idefine sine, cosine, and tangent (cosecant, secant and cotangent) of any angle know special values.
- S convert radians to degree and vice versa.
- use trigonometric identities.
- apply trigonometric formulae in real world problems.

Vocabulary

Trigonometry, radian, grade, sine, cosine, secant, cosecant, tangent and cotangent.

Contents

1 Trigonometric concepts

Recommended teaching time: 9 periods

This section introduces the conversion of angles in their units of measurements (degrees, radians and grades). It looks at trigonometric ratios, trigonometric number of an angle and trigonometric identities.

 $\frac{D}{180} = \frac{R}{\pi} = \frac{G}{200}$, where D stands for degree, R for radians, G for

grades and $\pi = 3.14...$

1

In a right triangle

 $\sin \alpha = \frac{opposite \, side}{hypotenuse}, \ \cos \alpha = \frac{adjacent \, side}{hypotenuse}, \ \tan \alpha = \frac{opposite}{adjascent}$ $\csc \alpha = \frac{hypotenuse}{opposite} = \frac{1}{\sin \alpha}, \ sec\alpha = \frac{hypotenuse}{adjascent} = \frac{1}{\cos \alpha} \ and \ \cot \alpha = \frac{adjacent}{opposite} = \frac{1}{\tan \alpha}$

2 Triangle and applications

Recommended teaching time: 6 periods

This section introduces the sine and cosine rule and their applications.

The cosine law says that

$$\begin{cases} a^{2} = b^{2} + c^{2} - 2bc \cos A \\ b^{2} = a^{2} + c^{2} - 2ac \cos B \\ c^{2} = a^{2} + b^{2} - 2ab \cos C \end{cases}$$

The sine law is

 $\frac{a}{\sin A} = \frac{b}{\sin B} = \frac{c}{\sin C} \text{ or } \frac{\sin A}{a} = \frac{\sin B}{b} = \frac{\sin C}{c}$

Materials, Methodology, Answers to activities and exercises

1 Trigonometric Concepts

Activity 1 Page 2

Materials

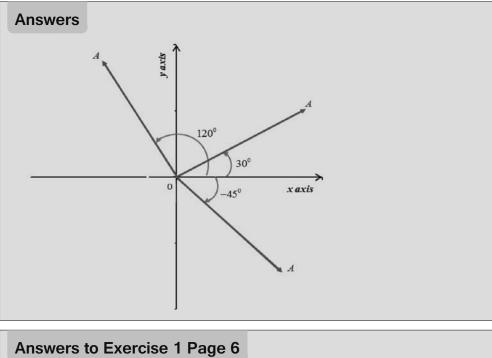
Manila paper if not sheets of paper or notebook, Markers or pens, Instruments of geometry

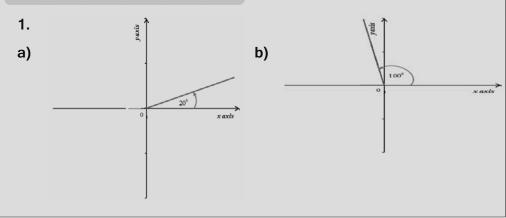
Methodology

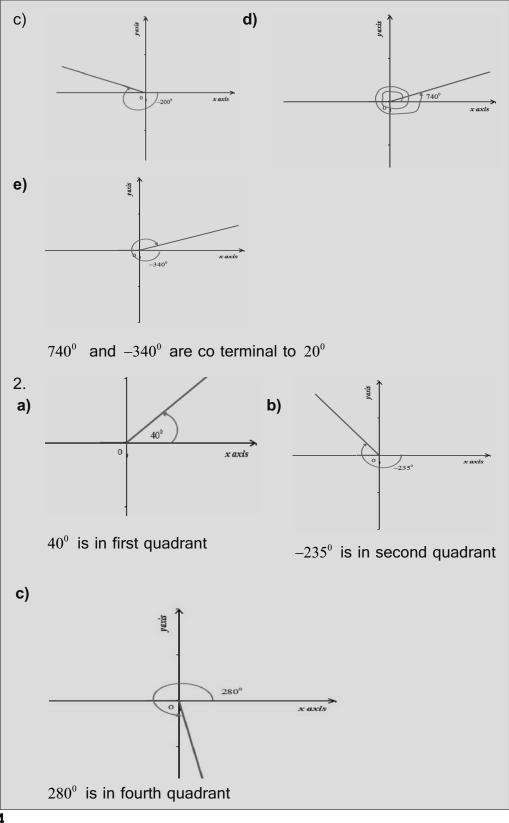
To form a group of atleast four learners and facilitate them during this activity.

To check if each group is rotating the given vector correctly on the manila paper (or sheet of paper).

Invite one group for representation of its work to other group.







4

Activity 2 Page 6

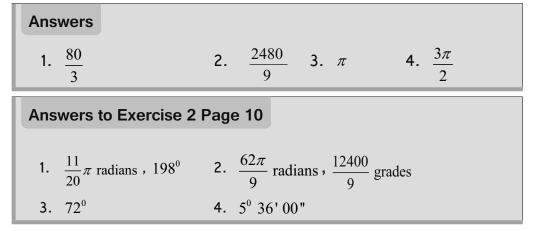
Materials

Notebook, pens, scientific calculator

Methodology

This is a pairing activity. Facilitate every learner during this activity.

Get different answers from learners and emphasize on conversion.



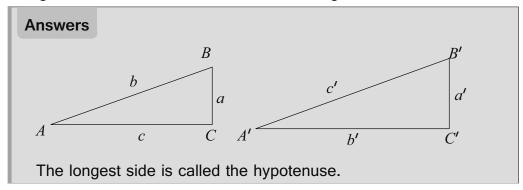
Activity 3 Page 10

Materials

Note book, Pens, Instruments of geometry

Methodology

Group work and guide learners during this activity of drawing a right triangle and show different ratios in that triangle.



Angle	opposite side hypotenuse	adjacent side hypotenuse	opposite side adjacent side
А	$\frac{a}{c}$	$\frac{b}{c}$	$\frac{a}{b}$
В	$\frac{b}{c}$	$\frac{a}{c}$	$\frac{b}{a}$
С	$\frac{c}{c} = 1$	$\frac{0}{c} = 0$	$\frac{c}{0}$ does not exist
Angle	opposite side hypotenuse	adjacent side hypotenuse	opposite side adjacent side
A'	$\frac{a'}{c'}$	$\frac{b'}{c'}$	$\frac{a'}{b'}$
B'	$\frac{b'}{c'}$	$\frac{a'}{c'}$	$\frac{b'}{a'}$
C'	$\frac{c'}{c'} = 1$	$\frac{0}{c'} = 0$	$\frac{c'}{0}$ does not exist

From Thales' theorem: $\frac{a}{c} = \frac{a'}{c'}, \frac{b}{c} = \frac{b'}{c'}, \frac{c}{c} = 1 = \frac{c'}{c'}$ For both triangle, the ratio

- Opposite side to the considered angle and hypotenuse is the same
- Adjacent side and hypotenuse is the same
- Opposite side to the considered angle and adjacent side is the same.

Answers to Exerc	ise 3 Page 14	
$\csc B = \frac{15}{9} = \frac{5}{3}$	$\csc A = \frac{15}{12} = \frac{5}{4}$	
$\sec B = \frac{15}{12} = \frac{5}{4}$	$\sec A = \frac{15}{9} = \frac{5}{3}$	$\csc C = 1$
$\cot B = \frac{12}{9} = \frac{4}{3}$	$\cot A = \frac{9}{12} = \frac{3}{4}$	$\sec C \ does \ not \ exist$ $\cot C = 0$

6

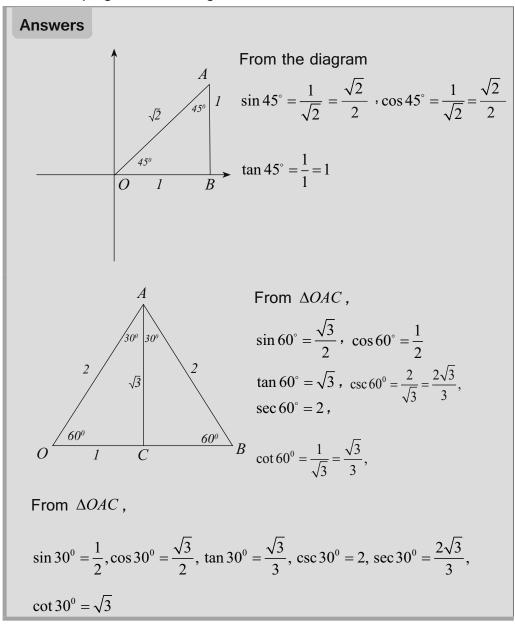
Activity 4 Page 14

Materials

Note book, Pens and calculator

Methodology

Group work and Questioning for facilitating learners during this activity and developing brainstorming.



7

Answers to Exercise 4 Page 16					
1. 1	2. $\sqrt{3}$	3. $\frac{\sqrt{3}}{2}$			
4. 0	5. does not exist	6. 0 ³			
7. does not exist	8. does not exist	9. 0			
10. does not exist	11. 0				

Activity 5 Page 17

Materials

Note book, Pens, Instruments of geometry

Methodology

Group work , facilitating learners (HINT: to construct trigonometric circle) for this activity then questioning.

Answers						
			Qua	drant		
	Value	Ι	II	III	IV	
	sin	+	+	-	-	
	cos	+	-	-	+	
	tan	+	-	+	-	

Answers to Exercise 5 Page 17		
a) Second quadrant	b)	Second quadrant
c) First quadrant	d)	First quadrant
e) Third quadrant	f)	Second quadrant

Activity 6 Page 18

Materials

Note book, Pens and calculator

Methodology

Group work, brainstorming for this activity then questioning.

Answers In this triangle, $\sin \theta = \frac{y}{r}, \ \cos \theta = \frac{x}{r}, \ \sin \alpha = \frac{x}{r}, \ \cos \alpha = \frac{y}{r}$ $\left(\frac{x}{r}\right)^2 + \left(\frac{y}{r}\right)^2 = (\sin \theta)^2 + (\cos \theta)^2 = \sin^2 \theta + \cos^2 \theta$ and then $\sin^2 \theta + \cos^2 \theta = 1$ $\sin^2 \alpha + \cos^2 \alpha = \left(\frac{x}{r}\right)^2 + \left(\frac{y}{r}\right)^2 = 1$

Answers to Exercise 6 Page 19

1. 1

2. 0

3. $\frac{1+\tan a}{3-\tan a}$

2 Triangle and Applications

Activity 7 Page 20

Materials

Manila paper or Note book, markers or Pens

Methodology

Facilitate learners in Group work, then questioning .

Answers

1.
$$\cos A = \frac{4X}{b}$$

2. $b^2 = h^2 + (AX)^2 \Rightarrow h^2 = b^2 - (AX)^2$
3. $a^2 = h^2 + (XB)^2 \Rightarrow h^2 = a^2 - (XB)^2$
 $h^2 = b^2 - (AX)^2$ and $h^2 = a^2 - (XB)^2$ gives $b^2 - (AX)^2 = a^2 - (XB)^2$
4. But $XB = c - AX$, then
 $b^2 - (AX)^2 = a^2 - (c - AX)^2$
 $\Leftrightarrow b^2 - (AX)^2 = a^2 - (c^2 - 2cAX + (AX)^2)$
 $\Leftrightarrow b^2 - (AX)^2 = a^2 - c^2 + 2cAX - (AX)^2$
 $\Leftrightarrow b^2 + c^2 - 2cAX = a^2$
But $\cos A = \frac{AX}{b} \Rightarrow AX = b \cos A$. Then
 $\Leftrightarrow b^2 + c^2 - 2cb \cos A = a^2$
 $\Leftrightarrow a^2 = b^2 + c^2 - 2bc \cos A$
Answers to Exercise 7 Page 21

1. 9.43 cm 2. c = 21.7 cm 3. $A = 12.7^{\circ}, B = 22.3^{\circ}, c = 14.4 cm$

Activity 8 Page 21

Materials

Manila paper or Note book, markers or Pens

Methodology

Work in Group, then control participation of learners in answering this activity.

Answers 1. $\sin B = \frac{h}{a}$, $\sin A = \frac{h}{b}$. $h = a \sin B$ and $b \sin A = h$, then $a \sin B = b \sin A$ or $\frac{a}{\sin A} = \frac{b}{\sin B}$ 2. $\sin A = \frac{k}{c}$, $\sin C = \frac{k}{a}$. $k = c \sin A$ and $k = a \sin C$, then $c \sin A = a \sin C$ or $\frac{c}{\sin C} = \frac{a}{\sin A}$ 3. Now, $\frac{a}{\sin A} = \frac{b}{\sin B}$ and $\frac{c}{\sin C} = \frac{a}{\sin A}$. This gives $\frac{a}{\sin A} = \frac{b}{\sin B} = \frac{c}{\sin C}$ Answers to Exercise 8 Page 23

1. 8.45*cm*

- 2. $A = 56.8^{\circ}, C = 81.2^{\circ}$ or $A = 123.2^{\circ}, C = 14.8^{\circ}$
- **3.** 6.18*cm*

Answers to revision exercise Page 31
1. a)
$$\frac{\sin a(1+\cos a)}{(1-\cos a)(1+\cos a)} = \frac{\sin a(1+\cos a)}{\sin^2 a}$$

 $= \frac{1+\cos a}{\sin a}$
b) $\frac{1}{\cos^2 a} + \frac{1}{\sin^2 a} = \frac{\sin^2 a + \cos^2 a}{\cos^2 a \sin^2 a}$
 $= \frac{1}{\cos^2 a} \frac{1}{\sin^2 a}$
 $= \sec^2 a \csc^2 a$
($\sec^2 a + \tan^2 a$) $(\sec^2 a - \tan^2 a) = (\sec^2 a + \tan^2 a) \left(\frac{1}{\cos^2 a} - \frac{\sin^2 a}{\cos^2 a}\right)$
 $= (\sec^2 a + \tan^2 a) \left(\frac{1-\sin^2 a}{\cos^2 a}\right)$
 $= (\sec^2 a + \tan^2 a) \left(\frac{\cos^2 a}{\cos^2 a}\right)$
 $= (\sec^2 a + \tan^2 a) \left(\frac{\cos^2 a}{\cos^2 a}\right)$
 $= \sec^2 a + \tan^2 a$
d) $\sqrt{\frac{(1-\cos a)(1-\cos a)}{(1+\cos a)(1-\cos a)}} = \sqrt{\frac{(1-\cos a)^2}{\sin^2 a}} = \frac{1-\cos a}{\sin a}$
2. $\tan \theta = 3.18$
3. $\cos \theta = -0.8$; $\tan \theta = -0.75$
4. $\cos 14^\circ = \sqrt{1-\sin^2 14^\circ} \text{ or } \cos 14^\circ = \sin (90^\circ - 14^\circ) = \sin 76^\circ$
5. $x \approx 37.7$ 6. $p = 60^\circ$ 7. $h \approx 116.6$ 8. $4.12m$ 9. 7°
10. a) $88.6km$ b) $179.3km$ 11. $954km, 133^\circ$ 12. $76.5m/s$
13. 81.2189° 14. $117^\circ 39^\circ 26^\circ$ 15. $2^\circ 56^\circ$ 16. 75.3°

Unit

Set of Real Numbers

Aim

Think critically using mathematical logic to understand and perform operations on the set of real numbers and its subsets using the properties of algebraic structures.

Objectives

By the end of this unit, the learners will:

- define a power, an exponential, a radical, a logarithm, the absolute value of a real number
- illustrate each property of a power, an exponential ,a radical, a logarithm, the absolute value of a real number.
- use logarithm and exponentials to model simple problems about growth, decay, compound interest, magnitude of an earthquake...

Vocabulary

Logarithm

Contents

1 Absolute value and its properties

Recommended teaching time: 3 periods

This section introduces the absolute value of a real number and properties of absolute value.

Powers and radicals 2

Recommended teaching time: 3 periods

This section introduces powers and radicals in set of real numbers and their properties.

Decimal logarithm 3

Recommended teaching time: 6 periods

This section looks at decimal logarithm, properties and applications.

Materials, Methodology, Answers to activities and exercises

Absolute Value and its Properties 1

Activity 1 Page 34

Materials

Manila paper or exercise books, markers or pens, Instruments of geometry.

Methodology

Facilitate learners in Group work, then questioning .

Answers

-14-13-12-11-10 -9 -8 -7 -6 -5 -4 -3 -2 -1 0 1 2 3 4 5 6 7 8 9 10 11 12 13 14

1. 8 units 2. 8 units 3. $\frac{1}{2}$ units 4. 13 units

Answers to Exercise 1 Page 36

1. -6 or 6 2. -1 3. -3 or 9 4. $\frac{-5}{2}$ or $\frac{3}{2}$ 5. 1 or 5

Activity 2 Page 36

Materials

Notebook, pens and calculator.

Methodology

Facilitate learners in Group work, then questioning .

Answers					
1. 3 and 3	2. 15 and 15	3. 3 and 13			
Answers to Exercise 2 Page 37					
1. 5	2. 20 3. 28	424 52			

2 Powers and Radicals

Activity 3 Page 37

Materials

Notebook, pens and calculator.

Methodology

Facilitate learners in pairs, then questioning.

Ans	wers		
1.			
	Week	Dollars	
	One	2=2	
	Two	$2 \times 2 = 2^2 = 4$	
	Three	$2 \times 2 \times 2 = 2^3 = 8$	
	Four	$2 \times 2 \times 2 \times 2 = 2^4 = 16$	
	Five	$2 \times 2 \times 2 \times 2 \times 2 = 2^5 = 32$	

2. $2^7 = 128$, $2^{10} = 1024$

3. No, his parent will not agree with his suggestion. Allowance is very increasing at certain time.

Answers to	Exercise 3 Page	40		
1. x^6	2. $5x^2y^6$	3. 2 <i>y</i>	4. 0	5. $\frac{1}{4}$

Activity 4 Page 40

Materials

Note book, pens and calculator.

Methodology

Facilitate learners in Group work, then questioning.

Answers				
1. 9	2. 6	33	4. 2	
Answers	to Exercise 4 Page	e 42		
1. ab^2c	2. <i>abc</i>	3. $\frac{2}{3}$	4. <i>x</i>	5. $\frac{xy^2}{2}$
Activity 5 P	Page 42			
Materials				
Note book, p	pens			
Methodolog	У			
Facilitate lea	irners in Group wo	ork, then quest	ioning.	
Answers)			
1 1.12	$2 - \sqrt{3}$	3 √6	1 13	

Answers to Exercise 5 Page 431. $3\sqrt{5}$ 2. $2\sqrt{3}$ 3. $3\sqrt{7}$ 4. 125. $13\sqrt{5}$ 6. $2\sqrt{3}$

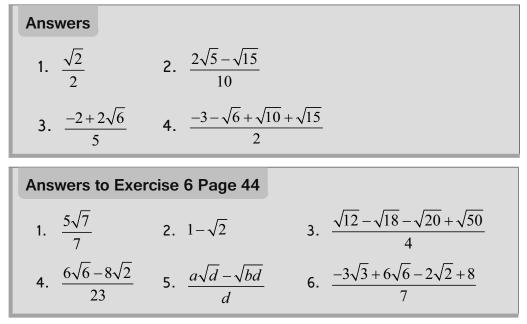
Activity 6 Page 43

Materials

Note book, pens

Methodology

Facilitate learners in Group work, then questioning.



3 Decimal Logarithm

Activity 7 Page 44

Materials

Note book, pens and scientific calculator.

Methodology

Facilitate learners in pairs, then questioning.

Answers		
1. O	2. 1	3. 2
4. 3	5.4	6. 5
Answers to Exe	ercise 7 Page	47
1. a) <i>a</i> >b	b) <i>a</i> = <i>b</i>	c) <i>a</i> < <i>b</i>
2. a) 2.17	b) 0.653	c) 0.30
3. a)-2	b) -1.62	c) -1.176

Answers to revision exercise Page 48					
1. a) yz	b) $2a^{3}b^{6}$	c) $2\sqrt{2}$			
2. a) $\frac{3\sqrt{35} + \sqrt{14}}{14}$	b) $2\sqrt{2} + 2\sqrt{5}$	$+\sqrt{6}+\sqrt{15}$			
c) $\frac{-2-\sqrt{6}+\sqrt{10}+3}{3}$	c) $\frac{-2-\sqrt{6}+\sqrt{10}+\sqrt{15}}{3}$				
3. a) 1.08	b) -0.35	c) 0.56			
4. a) → iii	b) → ii	c) → i			
5.96	6. 64				

Unit **2**

Linear, Quadratic Equations and Inequalities

Aim

Model and solve algebraically or graphically daily life problems using linear and quadratic equations or inequalities.

Objectives

By the end of this unit, the learners will:

- Solve equation of the first degree and second degree.
- Solve inequality of the first degree and second degree.
- Solve a system of linear equations.
- Ise equations and inequalities to solve word problems.
- apply equations and inequalities in real life problems.

Vocabulary

Parametre

Contents

Equations and inequalities in one unknown Recommended teaching time: 3 periods

This section looks at the method used to solve equation and inequality of the first degree.

2 Simultaneous equations

Recommended teaching time: 7 periods

This section looks at the method used to solve simultaneous equations and second degree in one unknown.

3 Applications

Recommended teaching time: 3 periods

This section looks at application of equations in daily life.

Materials, Methodology, Answers to activities and exercises

Equations and Inequalities in One Unknown

Activity 1 Page 50

Materials

Note book, pens and calculator.

Methodology

Facilitate learners in Group work, then questioning.

Answers				
1. 4	2. 2	33		
434	5.3	6. 14		
Answers	to Exercise 1 I	Page 51		
1. 4	2. 0	3. 5	4. 15	54
6.5	7. $\frac{1}{2}$	8. $-\frac{7}{3}$	91	10. 10

Activity 2 Page 51

Materials

Note book and pens.

Methodology

Facilitate learners in Group work, then questioning.

Answers

- 1. $AB = 0 \Leftrightarrow A = 0$ or B = 0 Either x + 1 = 0 or x 1 = 0
- 2. $AB = 0 \Leftrightarrow A = 0$ or B = 0 Either 2x 3 = 0 or x = 0
- 3. Cross product: 2(2x-3) = x, with $x \neq 0$

Answers to Exercise 2 Page 52

1. $S = \{-2, 5\}$ 2. $S = \{-\frac{9}{2}\}$ 3. $S = \{-8, -\frac{1}{2}\}$ 4. $S = \{\frac{47}{11}\}$

Activity 3 Page 53

Materials

Note book and pens

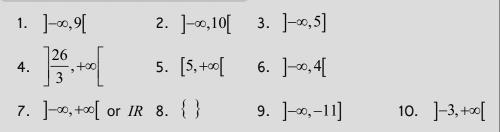
Methodology

Facilitate learners in Group work, then questioning.

Answers

- 1. All numbers less than 5
- 2. All positive numbers
- 3. All numbers between -4 and 12
- 4. All numbers less than or equal to 100

Answers to Exercise 3 Page 54



Activity 4 Page 54

Materials

Note book and pens

Methodology

Facilitate learners in Group work, then questioning.

Answers

In each case, first construct the sign table. The solution will be given by interval showing negative values for $\,<\,$

Answers to Exercise 4 Page 56

1. $]-\infty, -3[\cup]3, +\infty[$ 3. $]-\infty, -5[\cup]-1, 2[$ 5. $]-\infty, -2[\cup]3, +\infty[$ 2. $\left[\frac{3}{4}, 1\right]$ 4. $\left]-\frac{4}{3}, -1\right[$

Activity 5 Page 56

Materials

Note book, pens and instruments of geometry

Methodology

Facilitate learners in Group work, then questioning.

Answers

1.
$$S = \{x \in IR : |x| > 4\}$$
 2. $S = \{x \in IR : |x| < 6\}$

Answers to Exercise 5 Page 59

1.
$$]-\infty, -2[\cup]3, +\infty[$$
 2. $]-\infty, -\frac{9}{2}]\cup\left[\frac{3}{2}, +\infty\right[$ 3. $]0, 3[$

Activity 6 Page 59

Materials

Note book, pens and calculator.

Methodology

Facilitate learners in Group work, then questioning.

Answers

1. Let *x* be the age of the son, then the age of father has x+30 years

old. Set x+30-5=4(x-5) and then solve.

Here some learners can take *x* as the age of the father.

2. Let *x* be the money Betty had originally. Set

$$x - \frac{x}{5} - \frac{1}{2} \left(x - \frac{x}{5} \right) - 7000 = 13000$$

Answers to Exercise 6 Page 61

- 1. The two numbers are 8 and 17.
- 2. The two numbers are 84 and 36.
- Length of the rectangle is 24 m and breadth of the rectangle is 12 m.
- 4. Present age of Ron is 6 years and present age of Aaron is 1 year.
- Sam scored less than 3 goals, which means that Sam could have scored 0, 1 or 2 goals. Alex scored 3 more goals than Sam did, so Alex could have scored 3, 4, or 5 goals.
- His average speed running is greater than 13 km/h and his average speed cycling is greater than 26 km/h

Simultaneous equations in two unknown 2 and equations of the second degree

Activity 7 Page 62

Materials

Note book, pens and calculator.

Methodology

Facilitate learners in Group work, then questioning.

Answers

1.
$$\begin{cases} x+y=12 & \times -1 \\ 2x+y=4 & \times 1 \end{cases} \Leftrightarrow \begin{cases} -x-y=-12 \\ 2x+y=4 \end{cases}$$

2.
$$\begin{cases} 3x - y = 20 & \times 1 \\ -x + 2y = 4 & \times 3 \end{cases} \Leftrightarrow \begin{cases} 3x - y = 20 \\ -3x + 6y = 12 \\ 5y = 32 \end{cases}$$

3.
$$\begin{cases} x - 2y = 10 & \times 1 \\ 2x + y = 14 & \times 2 \end{cases} \Leftrightarrow \begin{cases} x - 2y = 10 \\ 4x + 2y = 28 \end{cases}$$

$$5x = 38$$

There are many different possible numbers

Answers to Exercise 7 Page 64

1. Infinity solutions 2. x = y = 0 3. $x = 3, y = \frac{2}{3}$ 4. $x = -\frac{1}{8}, y = \frac{15}{8}$ 5. x = y = -1

6. $x = \frac{7}{3}, y = \frac{1}{3}$

Activity 8 Page 64

Materials

Note book, pens and calculator.

Methodology

Facilitate learners in Group work, then questioning.

Answers

- 1. x = 5 + y and $5 + y + 2y = 6 \Leftrightarrow 5 + 3y = 6$
- 2. x = 10 2y and $-3(10 2y) + 2y = 12 \Leftrightarrow -30 + 8y = 12$
- 3. x = -10 y and $4(-10 y) + y = 0 \Leftrightarrow -40 3y = 0$

Some learners can first find the value of *y* from any equation

Answers to Exercise 8 Page 66

1. Infinity solutions	2. $x = y = 0$	3. $x = \frac{3}{2}, y = \frac{9}{2}$
4. $x = \frac{13}{4}, y = \frac{15}{4}$	5. $x = \frac{3}{5}, y = \frac{2}{5}$	6. $x = 1, y = 0$

Activity 9 Page 66

Materials

Note book, pens and calculator.

Methodology

Facilitate learners in Group work, then questioning.

Answers

1. 0 2. 17 3. 25

Answers to Exercise 9 Page 69

1.
$$x = 2, y = 0$$

2. $x = y = 1$
3. $x = \frac{19}{9}, y = \frac{4}{9}$
4. $x = -\frac{3}{8}, y = \frac{5}{8}$
5. $x = 1, y = -\frac{2}{3}$
6. $x = \frac{70}{13}, y = \frac{16}{13}$

Activity 10 Page 69

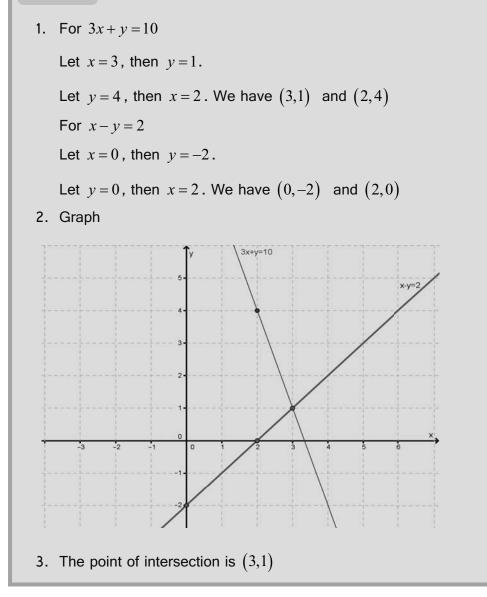
Materials

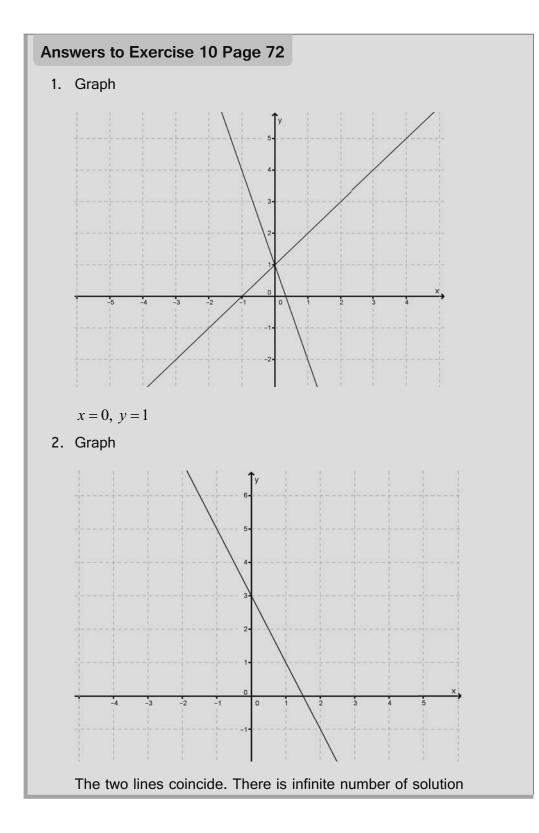
Note book, pens, instruments of geometry and calculator.

Methodology

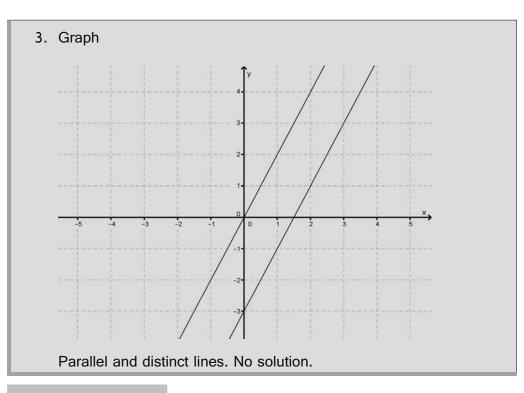
Facilitate learners in Group work, then questioning.

Answers





27



Activity 11 Page 73

Materials

Note book, pens and calculator.

Methodology

Facilitate learners in Group work, then questioning.

Answers

1. Let $x = \cot y = \cot y$

$$\begin{cases} 164x + 24y = 4240\\ x = 2y \end{cases}$$

Then solve the system

2. Let $x = \cos t$ of water slide, $y = \cos t$ of Ferris wheel

$$\begin{cases} 3x + 3y = 17.70 \\ 2x + 3y = 15.55 \end{cases}$$

Then solve the system

Answers to Exercise 11 Page 75

- There are 5 multiple choice questions.
 There are 15 T/F questions.
- The small pitcher holds 2 cups of water.
 The large pitcher holds 4 cups of water.
- 3. 34
- 4. The speed of the boat in still water is 12 miles/hour and the speed of the current is 9 miles/hour.

3 Quadratic Equations

Activity 12 Page 76

Materials

Exercise books, pens and calculator.

Methodology

Facilitate learners in Group work, then questioning.

Answers

 $y = -16x^{2} + 1600$ $1000 = -16x^{2} + 1600$ $-16x^{2} = -600$ $x^{2} = 37.5 \Rightarrow x = \pm 6.1$

The jumper is in free fall for about 6.1s

Answers to Exercise 12 Page 77 1. $\{-4, 2\}$ 2. $\{-1, 3\}$ 3. $\{-2, -1\}$ 4. $\left\{-\frac{\sqrt{77}}{6}, \frac{\sqrt{77}}{6}\right\}$

Activity 13 Page 77

Materials

Exercise books, pens and calculator.

Methodology

Facilitate learners in Group work, then questioning

 $y = ax^2 + bx + c, a \neq 0$

Answers

$$y = ax^2 + bx + c, a \neq 0$$

$$\Rightarrow y = (ax^2 + bx) + c$$

$$\Leftrightarrow y = a \left[\left(x + \frac{b}{2a} \right)^2 - \frac{b^2}{4a^2} \right] + c$$
$$\Leftrightarrow y = a \left(x + \frac{b}{2a} \right)^2 - \frac{b^2}{4a} + c$$

$$\Leftrightarrow y = a\left(x + \frac{b}{2a}\right)^2 + \left(c - \frac{b^2}{4a}\right)$$

Hence $y = a\left(x + \frac{b}{2a}\right)^2 + \left(c - \frac{b^2}{4a}\right)$ if $a \neq 0$ as required

b) From a) $2x^2 - 7x - 4 = 0$

$$\Leftrightarrow 2\left(x^2 + \frac{7}{2}\right) - 4 = 0 \quad \Leftrightarrow 2\left(x + \frac{7}{4}\right)^2 + \left(-4 - \frac{7^2}{8}\right) = 0$$
$$\Leftrightarrow 2\left(x + \frac{7}{4}\right)^2 = \left(-4 - \frac{7^2}{8}\right) = 0$$

 Answers to Exercise 13 Page 79

 1. -8; 5
 2. 4; 9
 3. -1½; 2
 4. -3; 1⅓

Activity 14 Page 79

Materials

Exercise books, Pens, Scientific calculator.

Methodology

In pairs, teacher facilitates learners in developing their critical thinking

Answers			
1. 2 and 2	2. 2 and 3	33 and -4	
4. 1 and $\frac{1}{2}$	57 and 5		
Answers to Exercise 14 Page 83			
Answers to Exercise	14 Page 83		
Answers to Exercise 1. $S = \{1, 11\}$	14 Page 83 2. $S = \{-7, 5\}$	3. $S = \emptyset$	

Activity 15 Page 83

Materials

Exercise books, Pens, Scientific calculator.

Methodology

In group work, teacher facilitates learners in developing their critical thinking

Answers

- **1.** $x^2 + 3x 4$ **2.** $3x^2 21x + 30$
- **3.** $x^2 + 3x + 2$ **4.** $6x^2 66x + 144$

5.
$$x^2 - 4x - 12$$

In each case the original form is the factor form

Answers to Exercise 15 Page 84

1. (x-8)(x-2) 2. No factor form 3. (2x-1)(3x-1)4. (x-1)(x+5) 5. (x+2)(4x-1)

Activity 16 Page 85

Materials

Exercise books, Pens

Methodology

In groups of two, teacher facilitates learners in developing their critical thinking

Answers

- 1. $u^2 2u + 2 = 0$ 2. $6u^2 + 5u + 1 = 0$
- 3. $u^2 13u + 36 = 0$

Answers to Exercise 16 Page 86

- 1. $S = \{-3, -2, 2, 3\}$ 2. $S = \{1, \sqrt[3]{6}\}$ 3. $S = \{-3, -1, 1, 3\}$ 4. $S = \{-6, -5, 5, 6\}$

Activity 17 Page 86

Materials

Exercise books, Pens, Scientific calculator.

Methodology

In group work, teacher facilitates learners in developing their critical thinking

Answers

$$\left(\sqrt{4} + \sqrt{12}\right)^2 = \left(\sqrt{x} + \sqrt{y}\right)^2$$
$$\Leftrightarrow 4 + \sqrt{12} = x + 2\sqrt{xy} + y$$
$$\Leftrightarrow 4 + \sqrt{12} = x + y + \sqrt{4xy}$$
$$\begin{cases} x + y = 4\\ 4xy = 12 \end{cases} \Rightarrow \begin{cases} x + y = 4\\ xy = 3 \end{cases}$$

We need two numbers such that their sum is 4 and their product is 3

 $\Rightarrow x = 3, y = 1 \text{ or } x = 1, y = 3$

Answers to Exercise 17 Page 88

1. $\sqrt{5} - 1$ 2. $1 + \sqrt{2}$ 3. $\sqrt{2} + \sqrt{3}$

Activity 18 Page 88

Materials

Exercise books, Pens, Scientific calculator.

Methodology

In group work, teacher facilitates learners in developing their critical thinking

Answers

1.
$$\sqrt{x+8} = x+2 \Leftrightarrow x+8 = (x+2)^2$$

2.
$$x+8 = x^2 + 4x + 4$$

 $x^2 + 3x - 4 = 0$

- Either x = 1 or x = -4
- 3. We test these two values to the given equation. We see that -4 is a false solution and it must be deleted. The only solution is 1.

Answers to Exercise 18 Page 90

1. $S = \{162\}$

2. $S = \emptyset$

3. $S = \emptyset$

Activity 19 Page 90

Materials

Exercise books, Pens, Scientific calculator.

Methodology

In group work, teacher facilitates learners in developing their critical thinking

Answers

1.
$$ax^{2} + bx + c + \frac{b}{x} + \frac{a}{x^{2}} = 0$$
 2. $a\left(x^{2} + \frac{1}{x^{2}}\right) + b\left(x + \frac{1}{x}\right) + c = 0$

3.
$$ay^2 + by + c - 2a = 0$$

Answers to Exercise 19 Page 92

1. $S = \left\{-1, \frac{1}{2}, 2\right\}$ 2. $S = \left\{\frac{1}{3}, 1, 3\right\}$ 3. $S = \left\{-2, -\frac{1}{2}, \frac{1}{3}, 3\right\}$

4 Applications

Activity 20 Page 93

Materials

Note book, pens.

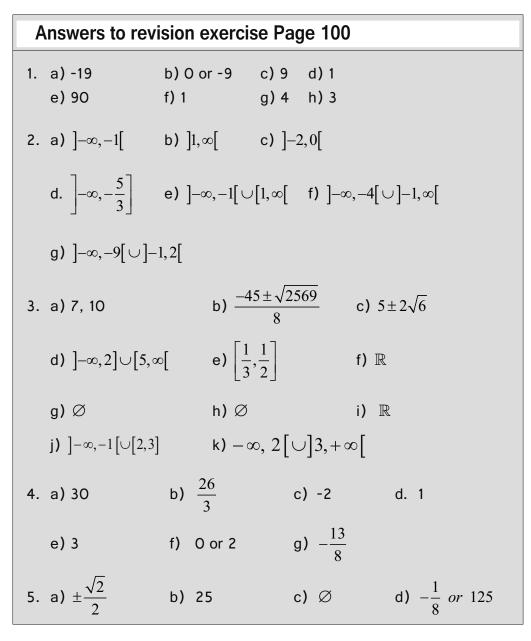
Methodology

Facilitate learners for their research

Answers

- 1. Linear equations can be used in daily life in many different ways like:
 - In economics, supply and demand analysis
 - Linear motion
 - Balancing equation.

- 2. Quadratic equations are used in daily life like:
 - Calculating areas
 - Figuring out a profit
 - In athletics
 - Finding speeds and so on
 - There are many different answers.



6. a) $\sqrt{2} - 1$ b) $\sqrt{4} + \sqrt{3}$ c) $2\sqrt{2} - \sqrt{7}$ d) $2(\sqrt{2} + 1)$ e) $\sqrt{6} - \sqrt{3}$ 7. 18, 59 8. \$4, \$7 9. The number is 40. The two parts are 15 and 25. 10. Robert: 10 years, his father: 40 years. 11. 25 and 30. 12.39° and 51° 13. Each chair: \$125, each table: \$165. 14. The velocity is between 5 m/s and 15 m/s between 1 second and 3 seconds after it is thrown. 15. The width must be between 1 m and 7 m (inclusive) and the length is 8m width 16.12 metres by 16 metres 17. -33 and -34 18.1.5 metres 19.9.75 metres on a side

36

Unit 4

Polynomial, Rational and Irrational functions

Aim

Use concepts and definitions of functions to determine the domain of rational functions and represent them graphically in simple cases and solve related problems...

Objectives

By the end of this unit, the learners will:

- emonstrate an understanding of operations on polynomials, rational and irrational functions, and find the composite of two functions.
- identify a function as a rule and recognize rules that are not functions.
- determine the domain and range of a function.
- construct composition of functions.
- find whether a function is even, odd, or neither.

Vocabulary

Domain of definition, odd function, even function.

Contents

1 Generalities on numerical functions

Recommended teaching time: 7 periods

This section looks at generalities on numerical function: domain, range, parity.

2 Applications

Recommended teaching time: 2 periods

This section looks at some applications of functions in daily life.

Materials, Methodology, Answers to activities and exercises

1 Generalities on numerical functions

Activity 1 Page 104

Materials

Exercise books and pens.

Methodology

Facilitate learners in pairs, then questioning.

Answers

 $\begin{array}{cccc} 1 \rightarrow 3 & 2 \rightarrow 4 & 3 \rightarrow 2 \\ 4 \rightarrow 5 & 5 \rightarrow 5 \end{array}$

Answers to Exercise 1 Page 108

- 1. The first two relations
- 2. $Domain = \{a, b, d, e\}$, $Codomain = \{1, 2, 3, 4, 5, 6, 7\}$, $Range = \{1, 2, 3, 4\}$
- 3. a) 8 b) 0 c) 2d+4 d) a = -4
- We have been made one to many by colonialists, NDI UMUNYARWANDA is making us many to one

Activity 2 Page 109

Materials

Exercise books, pens

Methodology

Facilitate learners in pairs, then questioning.

Answers

- 1. Polynomial function 2. Rational function
- 3. Irrational function

Activity 3 Page 111

Materials

Note book, pens

Methodology

Facilitate learners in pairs, then questioning.

Answers

1. No value 2. 0 3. 1

Answers to Exercise 2 Page 111

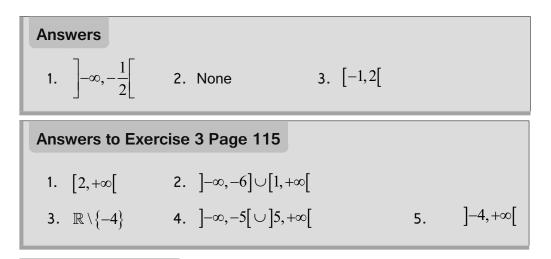
- 1. $Domf = \mathbb{R}$ 2. $Domf = \mathbb{R}$ 3. $Domf = \mathbb{R} \setminus \{5\}$
- **4.** $Domf = \mathbb{R} \setminus \{3, 5\}$ **5.** $Domf = \mathbb{R}$

Activity 4 Page 112

Materials

Exercise books, pens and calculator.

Methodology



Activity 5 Page 115

Materials

Exercise books, pens

Methodology

Facilitate learners in Group work, then questioning.

Answers 1. $\frac{2(x^2-1)}{2x-3}$ 2. $\frac{-2(x^2-x-2)}{2x-3}$ 3. $\frac{x^2+2x+1}{2x-3}$ 4. $\frac{1}{2x-3}$ Answers to Exercise 4 Page 119 1. $2x^3+8x-5$ 2. $6x^5-13x^4+28x^3-30x^2+25x-12$ 3. $\left[-\frac{3}{2},+\infty\right]$ 4. $\left]-4,+\infty\right[$

5.
$$2x^3 + 4x^2 - 9x - 6$$

Activity 6 Page 120

Materials

Exercise books, pens.

Methodology

Facilitate learners in Group work, then questioning.

Answer

1.
$$f(-x) = x^2 - 2x + 3, -f(x) = -x^2 - 2x - 3, f(-x) \neq -f(x), f(-x) \neq f(x)$$

2. $f(-x) = \sqrt[3]{-x^3 - x} = -\sqrt[3]{x^3 + x}, -f(x) = -\sqrt[3]{x^3 + x}, f(-x) = -f(x)$
3. $f(-x) = \frac{x^2 - 3}{x^2 + 1}, -f(x) = \frac{-x^2 + 3}{-x^2 + 1}, f(-x) = f(x)$

Answers to Exercise 5 Page 122

- 1. Neither odd nor even 2. Neither odd nor even
- 3. Odd 4.
 - 4. Even
- 5. Neither odd nor even

Activity 7 Page 122

Materials

Exercise books, pens.

Methodology

Facilitate learners in Group work, then questioning.

1.
$$3x^2 - 1$$

2. $3(3x^2+4x+1)$

Answers to Exercise 6 Page 124

1.
$$(f \circ g)(x) = -3, (g \circ f)(x) = 2$$

2. $(f \circ g)(x) = 72x^2 + 6x - 3, (g \circ f)(x) = 12x^2 + 6x - 18$
3. $(f \circ g)(x) = 72x^2 + 6x - 3, (g \circ f)(x) = 12x^2 + 6x - 18$

Activity 8 Page 124

Materials

Exercise books, pens.

Methodology

Facilitate learners in Group work, then questioning.

Answer

1. $x = y - 1$	2. $x = \frac{y+2}{2}$	3. $x = \frac{y+3}{2y+1}$
1. $x = v - 1$	ζ. λ — ——	5. <i>x</i> – ––––
~	3	2v + 1
	5	$\Delta y + 1$

Answers to Exercise 7 Page 126 2. $\frac{-x-2}{7}$ 1. $\frac{x-2}{x-2}$

3. $\frac{2x+1}{x+1}$ x+2

Applications 2

Activity 9 Page 127

5

Materials

Exercise book and pens.

Methodology

Facilitate learners for their research.

Answers

Polynomials and functions are used in different ways in daily life:

- Polynomials are used to graph curves.
- Business people also use polynomials to model markets.
- Functions are important in calculating medicine, building structures

Answers	to revisio	n exercise	Page 130	
L. a and d				
2. a) (iii)	b) (i)	c) (iii)	d) (ii)	
3. a) 14	b) 50	c) 2	d) 11	e) $3t^2 + 2$
1. a) 21	b) $-\frac{5}{3}$	c) $\frac{\sqrt[3]{5}+2}{\sqrt[3]{5}}$	d) $\frac{\pi+1}{\pi-1}$	e) $\frac{a}{a-2}$
5. a) does e) does'		b) -8	c) $\frac{1}{3}$	d) $\frac{10}{31}$
a) $\{y: 0\}$		7. 1 or $-\frac{3}{2}$ = 17 e to one b) {y to one d) {y	$y: 0 \le y \le 9 \big\}$	
	$-\sqrt{3}] \cup [\sqrt{3}, +\infty]$	g)]-∞,	$2]\cup [1,+\infty]$	$\infty \begin{bmatrix} \\ e \end{bmatrix} -\infty, +\infty \begin{bmatrix} \\ h \end{bmatrix} \begin{bmatrix} 5, +\infty \end{bmatrix}$

11. a)
$$]-\infty, +\infty[$$
 b) $]-\infty, -5[\cup]-5, 3[\cup]3, +\infty[$
c) $]-\infty, \frac{1}{2}$ d) $[-3, 4]$ e) $\left[\frac{1}{3}, +\infty\right[$
f) $[-2, -1]\cup]1, +\infty]$ g) $]-2, 1]\cup]4, +\infty[$
12. -6 13. -3
14. a) $x^3 + 2x^2 - x - 2$ b) $x^3 + 4x^2 - 3x - 2$ c) $x^5 + 2x^4 - 5x^3 + 2x$
15. a) odd b) neither c) odd
d) odd e) even f) odd
g) even
16. a) $(f \circ g)(x) = 216, (g \circ f)(x) = 6$
b) $(f \circ g)(x) = 1024x^{10} + 3584x^8 + 4992x^6 + 34, (g \circ f)(x) = 1024x^{10} - 8x^9 + 4x^8 - 24x^5 + 24x^4 + 39)$
c) $(f \circ g)(x) = x^{12} + 4x^9 + 4x^6 - 5, (g \circ f)(x) = x^{12} - 6x^{10} + 40x^6 - 96x^2 - 63$
17. a) $\frac{-x-2}{9}$ b) $\frac{5x-2}{x+1}$ c) $\frac{2x-9}{3x-1}$

44

Unit 5

Limits of Polynomial, Rational and Irrational functions

Aim

Evaluate correctly limits of functions and apply them to solve related problems.

Objectives

By the end of this unit, the learners will:

- S calculate limits of certain elementary functions.
- apply informal methods to explore the concept of a limit including one sided limits.
- Solve problems involving continuity.
- use the concepts of limits to determine the asymptotes to the rational and polynomial functions.

Vocabulary

Limit, continuity, asymptote.

Contents

1 Concepts of limits

Recommended teaching time: 3 periods

This section looks at the method used to evaluate the limit of a given function algebraically and graphically.

2 Indeterminate cases

Recommended teaching time: 3 periods

This section looks at generalities and the methods used to remove the

indeterminate cases such as $\frac{0}{0}, \frac{\infty}{\infty}, 0 \cdot \infty, \infty - \infty$.

3 Applications

Recommended teaching time: 3 periods

This section looks at some applications of limits: continuity of a function and asymptotes.

Materials, Methodology, Answers to activities and exercises

1 Concepts of limits

Activity 1 Page 134

Materials

Exercise books, pens.

Methodology

Facilitate learners in Group work, then questioning.

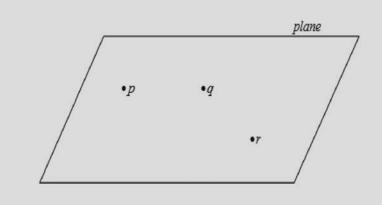
Answers

Lesotho is completely surrounded by South Africa. Swaziland is surrounded by South Africa and Mozambique.

Answers to Exercise 1 Page 136

- San Marino, a state surrounded by Italy.
 Vatican City, a state forming part of Rome, thereby surrounded by Italy.
- 2. (-6,0), (-7,-1), (-6,-4). There are many possible answers (all open intervals containing -5)

- 3. No. Because no small dist on the circle around any point of the circle
- 4. The following plane is a neighborhood of points p, q and r.



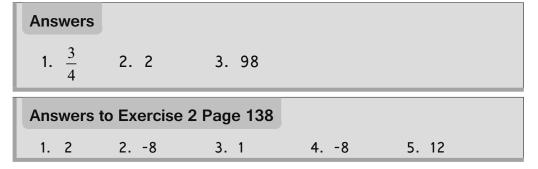
Activity 2 Page 136

Materials

Exercise books, pens.

Methodology

Facilitate learners in Group work, then questioning.



Activity 3 Page 139

Materials

Exercise books, pens and calculator

Methodology

Answers			
1. 1.8	2. 1.9	3. 1.99	4. 2.15
5. 2.03	6. 2.003		
Answers to	Exercise 3 Page	141	
1. 7	2. 1	3. 0	4. Does not exist

Activity 4 Page 141

Materials

Exercise books, pens and calculator

Methodology

Answers		
1. a)-65.6	b)-99	c)-199
d) 201	e) 101	e) 67.6
2.a) $+\infty$	p) −∞	c) indeterminate
d) $-\infty$	e) $-\infty$	f) +∞
g) indeterminate		
Answers to Exercise 4 Page 147		

1.
$$\frac{1}{2}$$

2. 0
3. ∞
4. $\lim_{x \to -4^{-}} \frac{x+1}{x+4} = +\infty$, $\lim_{x \to -4^{+}} \frac{x+1}{x+4} = -\infty$
5. $\lim_{x \to 3^{-}} \frac{x^2 + 2x + 1}{x-3} = -\infty$, $\lim_{x \to 3^{+}} \frac{x^2 + 2x + 1}{x-3} = +\infty$

Activity 5 Page 147

Materials

Exercise books, pens

Methodology

Facilitate learners in pairs, then questioning.

Answers

1. 1 2. 2

The limit at 1 does not exist since one sided limits are not equal.

Answers to Exercise 5 Page 150

1. 2

2. Does not exist

3.
$$\lim_{x \to -1^{-}} h(x) = -\infty$$
, $\lim_{x \to -1^{+}} h(x) = +\infty$,
 $\lim_{x \to 1^{-}} h(x) = -\infty$, $\lim_{x \to 1^{+}} h(x) = +\infty$.

$$\lim_{x \to -\infty} h(x) = 1, \ \lim_{x \to +\infty} h(x) = 1$$

Activity 6 Page 151

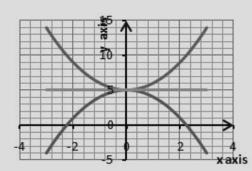
Materials

Exercise books, pens, instruments of geometry and calculator

Methodology

Answers

1.



The curve of h(x) = 5 lies between other two curves and the three curves meet at the same point (0,5) $\lim_{x \to 0} f(x) = \lim_{x \to 0} g(x) = \lim_{x \to 0} h(x) = 5$

2. a) -3, -3 b) 0, -1, -1 c) -2, 5, $-\frac{2}{5}$ d) 1, 6, 6 e) 289, 289

A constant can be moved through a limit sign,

Limit of sum is the sum of limits,

Limit of quotient is the quotient of limits, provided that the denominator is not zero,


Limit of a power is the power of limit.

Answers to Exercise 6 Page 154

3. a) $\infty - \infty$ is indeterminate form not zero

b)
$$\lim_{x \to 0^+} \left(\frac{1}{x} - \frac{1}{x^2} \right) = \lim_{x \to 0^+} \frac{x - 1}{x^2}$$

Limits of Polynomial, Rational and Irrational function



Hence,
$$\lim_{x \to 0^+} \left(\frac{1}{x} - \frac{1}{x^2} \right) = -\infty$$

2

Indeterminate cases

Activity 7 Page 155

Materials

Exercise books, pens.

Methodology

Facilitate learners in pairs, then questioning.

Answers

a) x-1 b) x-2

Answers to Exercise 7 Page 157

2. –∞

1. +∞

3. 20

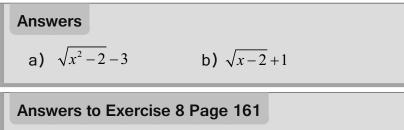
Activity 8 Page 157

Materials

Exercise books, pens

Methodology

Facilitate learners in pairs, then questioning.



1.
$$\lim_{x \to 4^{-}} \frac{\sqrt{x^2 - 6} - 10}{x - 4} = +\infty, \ \lim_{x \to 4^{+}} \frac{\sqrt{x^2 - 6} - 10}{x - 4} = -\infty$$

2. -1

3 Applications

Activity 9 Page 161

Materials

Exercise books, pens and calculator

Methodology

Facilitate learners in Group work, then questioning.

Answers

a)4

b) 4

f(2) and $\lim_{x\to 2} f(x)$ exist and are equal.

Answers to Exercise 9 Page 167

1. The function is not continuous at x = -3 and x = 5

2.
$$k = 6$$

3.
$$a = -1, b = 1$$

Activity 10 Page 167

Materials

Exercise books, pens and calculator

Methodology

Facilitate learners in Group work, then questioning.

Answers

1. 9, 4

2. 3

Answers to Exercise 10 Page 170

- 1. Eliminable discontinuity
- 2. Jump discontinuity
- 3. Discontinuity of second kind
- 4. Jump discontinuity
- 5. No point of discontinuity

Activity 11 Page 170

Materials

Exercise books, pens and calculator

Methodology

Facilitate learners in Group work, then questioning.

Answers

1. a = -1, b = 12. a = -3, b = -23. a = -3, b = -2

Answers may vary.

Answers to Exercise 11 Page 172

Consider the given interval and apply theorem

Activity 12 Page 172

Materials

Exercise books, pens.

Methodology

Facilitate learners in pairs, then questioning.

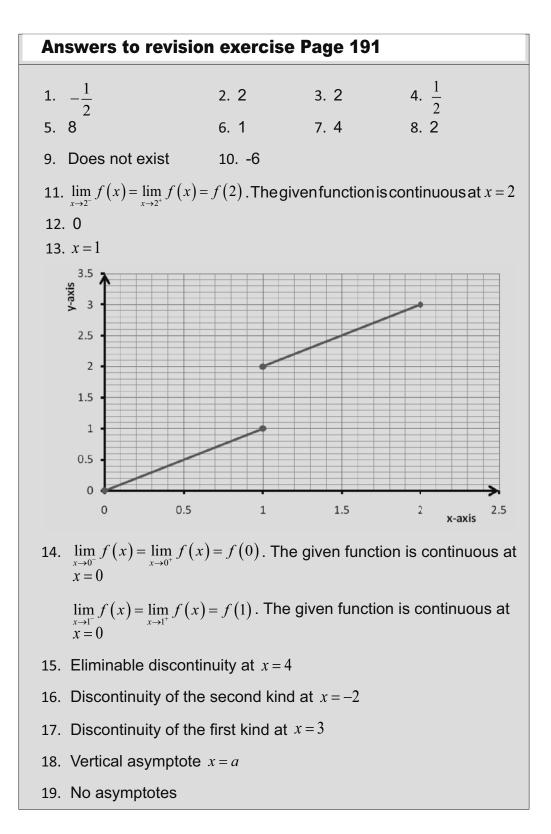
Answers

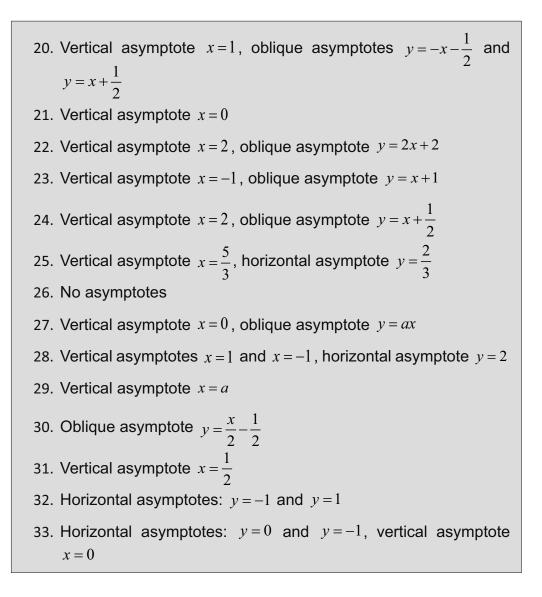
As x increases or decreases the curve comes closer and closer to the line B. As x approaches 3 from the right or from the left, the curve comes closer and closer to the line A.

Answers to Exercise 12 Page 187

- 1. Horizontal asymptote: y = 1, vertical asymptotes: x = -1, x = 0
- 2. Horizontal asymptote: y = 0
- 3. Vertical asymptote: $x = \frac{9}{4}$, oblique asymptote: $y = \frac{1}{4}x + \frac{21}{16}$
- 4. No asymptote

5. Horizontal asymptote: y = 3, vertical asymptotes: x = -2, x = 2





Unit 6

Differentiation of Polynomial, Rational and Irrational functions

Aim

Use the gradient of a straight line as a measure of rate of change and apply this to line tangent and normal to curves in various contexts and use the concepts of differentiation to solve and interpret related rates and optimization problems in various contexts.

Objectives

By the end of this unit, the learners will:

- use properties of derivatives to differentiate polynomial, rational and irrational functions.
- use first principles to determine the gradient of the tangent line to a curve at a point.
- apply the concepts of and techniques of differentiation to model, analyze and solve rates or optimization problems in different situations.

Materials

Instrument of geometry, scientific calculator.

Vocabulary

Differentiation, derivative.

Contents

1 Concepts of derivative of a function

Recommended teaching time: 3 periods

This section introduces the concepts of derivative of a function at point.

Quotient

2 Rules of differentiation

Recommended teaching time: 3 periods

This section looks at rules of differentiation:

- Multiplication with a scalarSum or difference
- Product
- Inverse of a function
 Solution
- Omposite function,...

It also introduces the successive derivatives and chain rule.

3 Applications

Recommended teaching time: 3 periods

This section looks at some applications of derivatives: tangent and normal lines, rate of change, critical points, extrema, extreme value theorem, Fermat theorem, variation and concavity of a function, Rolle 's Theorem and L'Hôpital's Rule.

Materials, Methodology, Answers to activities and exercises

1 Concepts of derivative of a function

Activity 1 Page 194

Materials

Exercise books, pens.

Methodology

Answers	
1. $\frac{y_1 - y_0}{x_1 - x_0} = \frac{f(x_1) - f(x_0)}{x_1 - x_0}$	2. Q will coincide with P
3. $m_{\tan} = \lim_{x \to x_0} \frac{f(x_1) - f(x_0)}{x_1 - x_0}$	4. $m_{tan} = \lim_{h \to 0} \frac{f(x_0 + h) - f(x_0)}{h}$
Answers to Exercise 1 Page 1	96

1. 1 2. 12 3. 8x-1 4. 8x+3 5. 0

Activity 2 Page 197

Materials

Exercise books, pens and calculator

Methodology

Facilitate learners in Group work, then questioning.

- 1. 4, 0
- 2. 3, 1

Answers to Exercise 2 Page	198
1. Not differentiable at 1	2. Not differentiable at 2
3. Not differentiable at 0	4. Not differentiable at 4
5. 0	

2 Rules of differentiation

Activity 3 Page 200

Materials

Exercise books, pens.

Methodology

Answers 1. $f'(x) = \lim_{h \to 0} \frac{f(x+h) - f(x)}{h}$ $= \lim_{h \to 0} \frac{c-c}{h}$ = 02. $f'(x_0) = \lim_{x \to x_0} \frac{x^n - x_0^n}{x - x_0} = \lim_{x \to x_0} \frac{(x^{n-1} + x^{n-2}x_0 + ... + x_0^{n-1})(x - x_0)}{x - x_0}$ $= \lim_{x \to x_0} (x^{n-1} + x^{n-2}x_0 + ... + x_0^{n-1}) \lim_{x \to x_0} \frac{(x - x_0)}{x - x_0}$ $= (x_0^{n-1} + x_0^{n-2}x_0 + ... + x_0^{n-1}) x'$ $= (x_0^{n-1} + x_0^{n-1} + ... + x_0^{n-1}) x'$ $= nx_0^{n-1}x' = nx_0^{n-1}$ (1) as we have n terms

Answers to Exercise 3 Page 203

1. 0 2.
$$3x^2 + 6x + 3$$

3.
$$\frac{4x+1}{2\sqrt{2x^2+x-2}}$$

Activity 4 Page 203

Materials

Exercise books, pens.

Methodology

Differentiation of polynomial, Rational and Irrational function

Answers

1.

$$(cf)'(x_{0}) = \lim_{x \to x_{0}} \frac{(cf)(x) - (cf)(x_{0})}{x - x_{0}}$$

$$= \lim_{x \to x_{0}} \frac{cf(x) - cf(x_{0})}{x - x_{0}}$$

$$= \lim_{x \to x_{0}} \frac{c[f(x) - f(x_{0})]}{x - x_{0}}$$

$$= c \lim_{x \to x_{0}} \frac{f(x) - f(x_{0})}{x - x_{0}}$$

$$= cf'(x_{0})$$

$$(cf)' = cf'$$

2

$$\begin{aligned} (f \cdot g)'(x_0) &= \lim_{x \to x_0} \frac{(f \cdot g)(x) - (f \cdot g)(x_0)}{x - x_0} \\ &= \lim_{x \to x_0} \frac{f(x)g(x) - f(x_0)g(x_0)}{x - x_0} \\ &= \lim_{x \to x_0} \frac{f(x)g(x) - f(x_0)g(x) + f(x_0)g(x) - f(x_0)g(x_0)}{x - x_0} \\ &= \lim_{x \to x_0} \frac{(f(x) - f(x_0))g(x) + f(x_0)(g(x) - g(x_0))}{x - x_0} \\ &= \lim_{x \to x_0} \frac{(f(x) - f(x_0))g(x)}{x - x_0} + \lim_{x \to x_0} \frac{f(x_0)(g(x) - g(x_0))}{x - x_0} \\ &= \lim_{x \to x_0} \frac{(f(x) - f(x_0))g(x)}{x - x_0} + \lim_{x \to x_0} \frac{f(x_0)g(x) - g(x_0)}{x - x_0} \\ &= \lim_{x \to x_0} \frac{(f(x) - f(x_0))g(x)}{x - x_0} + \lim_{x \to x_0} \frac{f(x_0)g(x) - g(x_0)}{x - x_0} \\ &= \lim_{x \to x_0} \frac{(f(x) - f(x_0))g(x)}{x - x_0} + \lim_{x \to x_0} f(x_0) \lim_{x \to x_0} \frac{(g(x) - g(x_0))}{x - x_0} \\ &= f'(x_0)g(x_0) + f(x_0)g'(x_0) \\ &= (f'g + fg')(x_0) \end{aligned}$$

Answers to Exercise 4 Page 206

1. $3x^2 - 4x + 6$ 2. 8x - 17 3. $15x^2 - 20x$ 4. 6

Activity 5 Page 206

Materials

Exercise books, pens.

Methodology

Facilitate learners in Group work, then questioning.

Answers $(f \pm g)'(x_0) = \lim_{x \to x_0} \frac{(f \pm g)(x) - (f \pm g)(x_0)}{x - x_0}$ $= \lim_{x \to x_0} \frac{f(x) \pm g(x) - f(x_0) \mp g(x_0)}{x - x_0}$ $= \lim_{x \to x_0} \frac{f(x) - f(x_0)}{x - x_0} \pm \lim_{x \to x_0} \frac{g(x) - g(x_0)}{x - x_0}$ $= f'(x_0) \pm g'(x_0)$

 $(f \pm g)' = f' \pm g'$

Answers to Exercise 5 Page 207

1. -8x+7 2. $750x^5-105x^4$ 3. $96x^3-6x^2$

Activity 6 Page 207

Materials

Exercise books, pens.

Methodology

Differentiation of polynomial, Rational and Irrational function

Answers 1. $\left(\frac{1}{f}\right)'(x_0) = \lim_{x \to x_0} \frac{\left(\frac{1}{f}\right)(x) - \left(\frac{1}{f}\right)(x_0)}{x - x_0}$ $= \lim_{x \to x_0} \frac{\frac{1}{f(x)} - \frac{1}{f(x_0)}}{x - x_0}$ $= \lim_{x \to x_0} \frac{f(x_0) - f(x)}{f(x) f(x_0)(x - x_0)}$ $=\lim_{x \to x_0} \frac{f(x_0) - f(x)}{(x - x_0)} \lim_{x \to x_0} \frac{1}{f(x) f(x_0)}$ $= -\lim_{x \to x_0} \frac{f(x) - f(x_0)}{(x - x_0)} \lim_{x \to x_0} \frac{1}{f(x) f(x_0)}$ $=-f'(x_0)\frac{1}{f(x_0)f(x_0)}$ $=\frac{-f'(x_0)}{\left[f(x_0)\right]^2}$ 2. $\left(\frac{1}{f}\right)' = \frac{-f'}{f^2}$ $\left(\frac{f}{g}\right)' = \left(f\frac{1}{g}\right)'$ $=f'\frac{1}{q}+f\left(\frac{1}{q}\right)'$ $=\frac{f'}{g}+f\left(-\frac{g'}{g^2}\right)$ $=\frac{f'}{g}-\frac{fg'}{g^2}$ $=\frac{f'g-fg'}{g}$ $\left(\frac{f}{\sigma}\right)' = \frac{f'g - fg'}{\sigma^2}$

63

Answers to Exercise 6 Page 210

1.
$$\frac{18x^{5} + 12x^{3} + 6}{2x^{2} + 4x + 1} - \frac{(3x^{6} + 3x^{4} + 6x - 9)(4x + 4)}{(2x^{2} + 4x + 1)^{2}}$$

2.
$$\frac{-3x^{2} - 4x}{(x^{3} + 2x^{2} + 6)}$$

Activity 7 Page 210

Materials

Exercise books, pens and calculator

Methodology

Facilitate learners in Group work, then questioning.

Answers			
1. $x^2 + 5x - 3$	2. $2x+5$	3. $2x+3$	
4. $2x + 5$	5.1	6. $2x+5$	
Results in 2. and 6. are the same.			
Answers to Exercise			
1. 2	2. <i>x</i>	3. $4x^3 + 12x$	
4. 0	5. O		

Activity 8 Page 212

Materials

Exercise books, pens and calculator

Methodology

Facilitate learners in Group work, then questioning.

Answers

1. $6x^5 + 5x^4 + 9x^2 - 4x + 1$ 2. $30x^4 + 20x^3 + 18x - 4$ 3. $120x^3 + 60x^2 + 18$ 4. $360x^2 + 120x$ 5. 720x + 120

2.0

```
Answers to Exercise 8 Page 214
```

1. $3360x^3$

3.
$$\frac{-6}{(x-2)^2}$$
 4. 0

3 Applications of differentiation

Activity 9 Page 214

Materials

Exercise books, pens, calculator and instrument of geometry

Methodology

Facilitate learners in Group work, then questioning.

Answers

- 1. Solve $-x^2 + 3x = 3x$. You obtain x = 0 and also y = 0Some learners can draw the two function in Cartesian plane to see the intersection.
- 2. 3
- 3. They are the same.

Answers to revision exercise Page 241 1. a) $4x^3$ b) $12x^2$ c) 16x d) 2x-42. a) 2x + y = -6 b) $y = -\frac{4}{3}$ 3. a) ± 8 b) $-\frac{16}{3}$ 4. a) 5, 0 b) 6x-6, 6 c) $6x^2 - 10x + 4$, 12x - 10 d) $3x^2 + \frac{2}{x^2}$, $6x - \frac{4}{x^3}$

5. a) $(19.6 - 9.8t) ms^{-1}$, $-9.8 ms^{-2}$ b) 2s c) 19.6m d) 0.586s, 3.41s 6. a = -3, b = -12b) $\frac{32}{27}$,0 c) $\frac{32}{27}$, $-\frac{49}{27}$ 7. a) 3, -9 8. $8\frac{ft^2}{a}$ 9. $16\pi \frac{m^3}{m}$ 10. a) Increases on $\left(-\infty, -\frac{2}{\sqrt{3}}\right)$ and $\left(\frac{2}{\sqrt{3}}, +\infty\right)$, decreases on $\left(-\frac{2}{\sqrt{2}},\frac{2}{\sqrt{2}}\right)$ b) Increases on (-2,0) and $(2,+\infty)$, decreases on $(-\infty,-2)$ and (0,2)c) Increases on $(-\infty,3)$ and $(5,+\infty)$, decreases on (3,5)11. $\frac{1-y}{2+x}$ 12. $\frac{2x+y}{3y^2-x}$ 13. $\frac{2-2xy^3}{3x^2y^2+1}$ 15. $\begin{cases} y' = -14(3-2x)^6 \\ y'' = 168(3-2x)^5 \end{cases}$ 14. $-\frac{3x^2+2xy}{x^2+4y}$ $y''' = -1680(3-2x)^4$ 16. $\begin{cases} y' = -12(x-1)^{-3} \\ y'' = 36(x-1)^{-4} \\ y''' = -144(x-1)^{-5} \end{cases}$ 17. $\begin{cases} y' = \frac{1}{3}x^{-3} + \frac{1}{3}x^{-5} \\ y'' = -\frac{2}{9}x^{-\frac{5}{3}} - \frac{4}{9}x^{-\frac{7}{3}} \\ y''' = \frac{10}{27}x^{-\frac{8}{3}} + \frac{28}{27}x^{-\frac{10}{3}} \end{cases}$ $y' = \frac{1}{3}x^{-\frac{2}{3}} + \frac{1}{2}x^{-\frac{4}{3}}$ $y' = \frac{5}{2}x^{\frac{3}{2}} + \frac{3}{2}x^{-\frac{1}{2}}$ 18. $\begin{cases} y'' = \frac{15}{4}x^{\frac{1}{2}} - \frac{3}{4}x^{-\frac{3}{2}} \end{cases}$ $y''' = \frac{15}{9}x^{-\frac{1}{2}} + \frac{9}{9}x^{-\frac{5}{2}}$

Unit 7

Vector Space of Real numbers

Aim

Determine the magnitude and angle between two vectors and to be able to plot these vectors and point out dot product of two vectors.

Objectives

By the end of this unit, the learners will:

- find the norm of a vector.
- S calculate the scalar product of two vectors.
- S calculate the angle between two vectors.
- apply and transfer the skills of vectors to other area of knowledge.

Vocabulary

Linear combination, dependent, independent, dimension

Contents

1 Euclidean vector space *IR*²

Recommended teaching time: 6 periods

This section looks at the scalar product of two vectors, magnitude or modulus of a vector and angle between two vectors.

Materials, Methodology, Answers to activities and exercises

1 Euclidian space IR²

Activity 1 Page 244

Materials

Exercise books, pens and calculator

Methodology

Facilitate learners in pair, then questioning.

Answers

a) 11 b) 0

Answers to Exercise 1 Page 247						
1.	a) 5	b) $\sqrt{10}$				
2.	a) $\overline{AB} = (-5, -1)$	b) (-25,-16)				
	c) $\left\ \overrightarrow{AB} \right\ = \sqrt{26}$, $\left\ \overrightarrow{w} \right\ = \sqrt{881}$	d) i) -7	ii) 59			

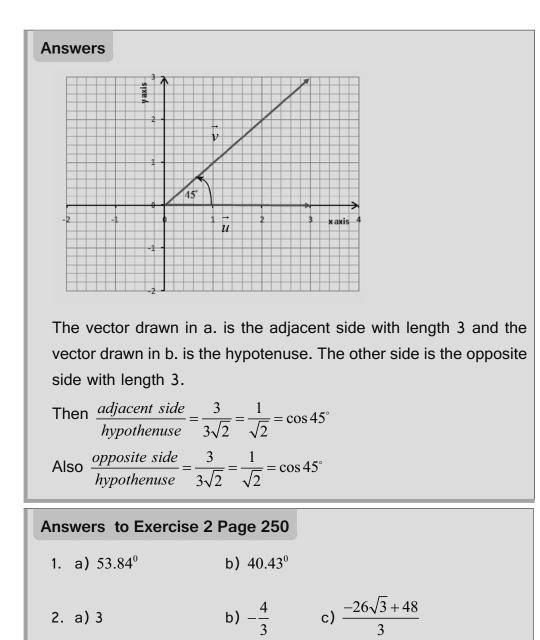
Activity 2 Page 247

Materials

Exercise books, pens and instrument of geometry

Methodology

Facilitate learners in Group work, then questioning.



Answers to revision exercise Page 252					
1. a) √153	b) $\sqrt{97}$	c) 2√34			
2. a) 29	b) -20	c) 4			
3. $\frac{13\sqrt{290}}{290}$,	$40.2^{\circ}, 0.70 rad$				
4. a) 16.3 de	grees b) 36.9 d	egrees			
5. a) 6	b) $-\frac{3}{2}$	c) –9 or 1			

Unit **8**

Matrices and Determinants of order two

Aim

Use matrices and determinants of order 2 to solve systems of linear. equations and to define transformations of 2 dimensions.

Objectives

By the end of this unit, the learners will:

O define matrices.

perform operations on matrices of order 2.

Intermine the inverse of a matrix of order 2.

Materials

Manila papers, markers, calculator

Vocabulary

Transpose

Contents

1 Square matrices of order two

Recommended teaching time: 3 periods

This section introduces the concepts of matrices of order two: operations, inverse.

2

Determinants and inverse of matrices

Recommended teaching time: 6 periods

This section introduces determinant, inverse and application.

Materials, Methodology, Answers to activities and exercises

1 Square matrices of order two

Activity 1 Page 254

Materials

Exercise books, pens

Methodology

Facilitate learners in Group work, then questioning.

Answers

 $\begin{array}{c|c} cell \ phones \\ computers \end{array} \begin{pmatrix} 20 & 45 \\ 31 & 23 \end{pmatrix}$

Answers to Exercise 1 Page 255

There are many answers. Some of them

$$\begin{pmatrix} 1 & 3 \\ 0 & 1 \end{pmatrix}, \begin{pmatrix} 2 & 3 \\ -20 & 13 \end{pmatrix}, \begin{pmatrix} 1 & -3 \\ 8 & 0 \end{pmatrix}, \begin{pmatrix} 4 & 6 \\ 2 & 1 \end{pmatrix}, \begin{pmatrix} -11 & 3 \\ 37 & 18 \end{pmatrix}$$

Activity 2 Page 255

Materials

Exercise books, pens and calculator

Methodology

Facilitate learners in Group work, then questioning.

$$\begin{pmatrix} 34 & 34 \\ 15 & 22 \end{pmatrix}$$

$$2.\begin{pmatrix} 19 & -2\\ 9 & 16 \end{pmatrix} \qquad 3.\begin{pmatrix} 13\\ 4 \end{pmatrix}$$

$$\begin{array}{c} \begin{array}{c} 13 & 6 \\ 4 & 10 \end{array}, \begin{pmatrix} 7 \\ 10 \end{pmatrix}$$

3

Answers to Exercise 2 Page 260

d)
$$\begin{pmatrix} -2 & 0 \\ 0 & -2 \end{pmatrix}$$
 e) $\begin{pmatrix} 294 & 147 \\ 98 & 49 \end{pmatrix}$
2. $x = 5, y = -1, z = -1$
a) $A = \begin{pmatrix} 6 & -3 \\ 1 & 1 \end{pmatrix}$ b) $A' = \begin{pmatrix} 6 & 1 \\ -3 & 1 \end{pmatrix}$

2 Determinants of matrices of order two

Activity 3 Page 260

Materials

Exercise books, pens and calculator

Methodology

Facilitate learners in Group work, then questioning.

Answers				
1. 1	2. 0	3. 18	4. 114	
Answers	to Exercise 3 F	Page 263		

Activity 4 Page 263

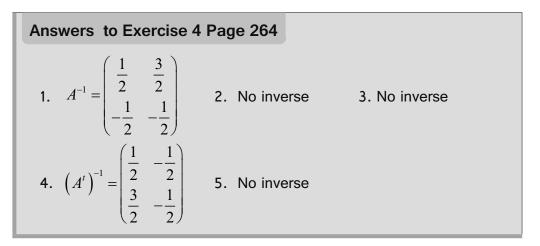
Materials

Exercise books, pens and calculator

Methodology

Facilitate learners in Group work, then questioning.

Answers $\frac{1}{18} \begin{pmatrix} 3 & -2 \\ -6 & 10 \end{pmatrix}$



Activity 5 Page 265

Materials

Exercise books, pens

Methodology

Facilitate learners in pair, then questioning.

Answers

1.
$$\begin{pmatrix} 3 & 1 \\ 1 & -1 \end{pmatrix} \begin{pmatrix} x \\ y \end{pmatrix} = \begin{pmatrix} 9 \\ 0 \end{pmatrix}$$
 2. $\begin{pmatrix} 1 & -1 \\ 1 & 1 \end{pmatrix} \begin{pmatrix} x \\ y \end{pmatrix} = \begin{pmatrix} 19 \\ 10 \end{pmatrix}$

Answers to Exercise 5 Page 266

1. x = 3, y = 4 2. Infinity solution

3.
$$x = 1, y = 1$$
 4. $x = 2, y = 0$

Answers to revision exercise Page 267

1. a) $x = -4$, $y = 11$	b) $x = 2, y = -1$	c) $x = 5, y = 19$
2. 4, -11	3. $-\frac{1}{2}$ or 3	
4. a) $x = 3, y = -2$	b) $x = 1, y = -\frac{2}{3}$	c) $x = \frac{3}{2}, y = \frac{1}{2}$

Unit

Measures of Dispersion

Aim

Extend understanding, analysis and interpretation of data arising from problems and questions in daily life to include the standard deviation.

Objectives

By the end of this unit, the learners will:

- determine the measures of dispersion of a given statistical series.
- apply and explain the standard deviation as the more convenient measure of the variability in the interpretation of data.
- express the coefficient of variation as a measure of the spread of a set of data as a proportion of its mean.

Vocabulary

Variance, Standard deviation, Coefficient of variation

Contents

1 Variance

Recommended teaching time: 2 periods

Variance measures how far a set of numbers is spread out. A variance of zero indicates that all the values are identical. Variance is always non-negative: a small variance indicates that the data points tend to be very close to the mean and hence to each other, while a high variance indicates that the data points are very spread out around the mean and from each other.

2 Standard deviation

Recommended teaching time: 1 period

The standard deviation has the same dimension as the data, and hence is comparable to deviations from the mean. We define the **standard deviation** to be the square root of the variance.

3 Coefficient of variation

Recommended teaching time: 2 periods

The coefficient of variation measures variability in relation to the mean (or average) and is used to compare the relative dispersion in one type of data with the relative dispersion in another type of data.

4 Applications

Recommended teaching time: 1 period

A large standard deviation indicates that the data points can spread far from the mean and a small standard deviation indicates that they are clustered closely around the mean.

Standard deviation is often used to compare real-world data against a model to test the model.

Materials, Methodology, Answers to activities and exercises

1 Variance

Activity 1 Page 270

Materials

Exercise books, pens and calculator

Methodology

Facilitate learners in Group work, then questioning.

A	Answers						
	x	f	$x-\overline{x}$	$\left(x-\overline{x}\right)^2$	$f\left(x-\overline{x}\right)^2$		
	12	4	-4.875	23.76563	95.0625		
	13	2	-3.875	15.01563	30.03125		
	15	1	-1.875	3.515625	3.515625		
	19	4	2.125	4.515625	18.0625		
	21	5	4.125	17.01563	85.07813		
		16			231.75		
Answers to Exercise 1 Page 273							

1. $\frac{81}{25}$ 2. 6	3. $\frac{308}{81}$	4. $\frac{11}{25}$	5. $\frac{38}{9}$
-------------------------	---------------------	--------------------	-------------------

77

2 Standard deviation

Activity 2 Page 273

Materials

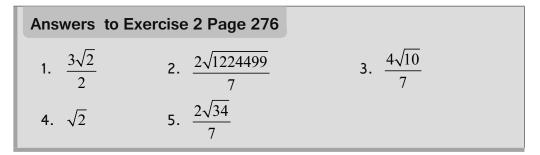
Exercise books, pens and calculator

Methodology

Facilitate learners in Group work, then questioning.

Answers

x	f	x^2	fx	fx^2
3	2	9	6	18
4	3	16	12	48
5	5	25	25	125
7	1	49	7	49
9	6	81	54	486
	17		104	726



3 Coefficient of variation

Activity 3 Page 277

Materials

Exercise books, pens and calculator

Methodology

Facilitate learners in Group work, then questioning.

Measures of dispersion

Α	nswer	s					
	x	f	x^2	fx	fx^2		
	10	10	100	100	1000		
	14	2	196	28	392		
	16	14	256	224	3584		
	18	8	324	144	2592		
	20	6	400	120	2400		
		40		616	9968		
Α	Answers to Exercise 3 Page 278						
	1. 54.	.51%		2. 20	.79%	3. 55.12%	
	4. 22.	22%		5. 43	9.92%		

Answers to revision exercise Page 280

1. 53.6 2. Mean = 32, S.D = 12.36, Median = 32.613. a. 8, 9, 6 b) 194, 194, 195 4. 24, 1.19 5. a) 775, 120250 b) 157cm, 5.89cm 6. 21 7.8 $2-3\overline{x}$, $9\sigma^2$ 8.7 9. 10. 22.9° , 3.27° 11. 12; 4, 3 13. 5 12. 5.10 14. 3.74 15. 14.4, 1.68 16. 11, 14 17. $\bar{x} = 6.4, \sigma = 2.42$ a) $\overline{x} = 6.4 + 3 = 9.4, \sigma = 2.42$ b) $\overline{x} = 3 \times 6.4 = 19.2, \sigma = 3 \times 2.42 = 7.25$ c) $\overline{x} = 0.9 \times 6.4 = 5.76, \sigma = 0.9 \times 2.42 = 2.17$ d) $\overline{x} = 1.05 \times 6.4 = 6.72, \sigma = 1.05 \times 2.42 = 2.54$ 18.19 19. 6, 4

Unit 10

Elementary Probability

Aim

Use combinations and permutations to determine the number of ways a random experiment occurs.

Objectives

By the end of this unit, the learners will:

- determine the sample space of an experiment.
- explain different concepts relating to events.
- find probability of different events.
- determine probability of an event with an equiprobable sample space.

Materials

Manila papers, markers, deck of 52 playing cards, calculator

Vocabulary

Permutation, arrangement, factorial, combination, probability, sample space and event.

Contents

1 Permutations and arrangements

Recommended teaching time: 6 periods

This section introduces the concepts of permutations and arrangements. It looks at addition and multiplication principles.

2 Combinations

Recommended teaching time: 3 periods

This section looks at combinations of r unlike objects selected from n different objects. It also looks at binomial theorem and Pascal's triangle.

3 Concepts of probability

Recommended teaching time: 3 periods

Probability is the chance that something will happen-how likely it is that some event will happen. A random experiment is an experiment that, atleast theoretically, may be repeated as often as we want and whose outcome cannot be predicted, the roll of a die. Each time an experiment is repeated, an elementary outcome is obtained. The set of all elementary outcomes of a random experiment is called the sample space, which is denoted by Ω . Sample space may be discrete or continuous. An event is a set of elementary outcomes. That is, it is a subset of the sample space.

4 Properties and formulas

Recommended teaching time: 3 periods

The probability of an event $A \subset \Omega$, is a real number obtained by applying to A the function P defined by

 $P(A) = \frac{number \ of \ favourable \ outcomes}{number \ of \ possible \ outcomes} = \frac{\#A}{\#\Omega}$

Addition probability law: $P(A \cup B) = P(A) + P(B) - P(A \cap B)$

Materials, Methodology, Answers to activities and exercises

1 Permutations and arrangements

Activity 1 Page 284

Materials

Exercise book, pens

Methodology

Facilitate learners in Group work, then questioning.

Answers

a) $AB_1C_1, AB_1C_2, AB_1C_3, AB_2C_1, AB_2C_2, AB_2C_3$ $AB_3C_1, AB_3C_2, AB_3C_3, AB_3C_1, AB_3C_2, AB_3C_3$

12 roads

b) H1,H2,H3,H4,H5,H6,T1,T2,T3,T4,T5,T6: 12 outcomes

Answers to Exercise 1 Page 288

1. 20

2. 2000000

Activity 2 Page 288

Materials

Exercise book and pens

Methodology

Facilitate learners in Group work, then questioning.

Answers

All possible different words from three letters A, B and C (not necessarily sensible):

ABC, ACB, BAC, BCA, CAB, CBA. Number of possible arrangements for three letters A, B and C is 6

• All possible different arrangements:

ABCD, ABDC, ACBD, ACDB, ADBC, ADCB, BACD, BADC, BCAD, BCDA, BDAC, BDCA, CBAD, CBDA, CABD, CADB, CDAB, CDBA, DABC, DACB, DBAC, DBCA, DCAB, DCBA. Number of possible arrangements for four letters A, B, C and D is 24

Answers to Exercise 2 Page 290

1. a) 19! b) 17!3!

2. a) 60 b) 1

Activity 3 Page 290

Materials

Exercise book, pens

Methodology

Facilitate learners in Group work, then questioning.

Answers

- All possible different arrangements: BOOM, BOMO, BMOO, OBOM, OMOB, OMBO, OBMO, OOMB, OOBM, MOOB, MOBO, MBOO. Number of possible arrangements is 12
- All possible different arrangements:

CLASS, CLSAS, CLSSA, CSLSA, CSSLA, CSSAL, CALSS, CASLS, CASSL, CSLAS, CSASL, CSALS, LCASS, LCSSA, LCSAS, LACSS, LASCS, LASSC, LSCAS, LSACS, LSASC, LSSAC, LSSCA, LSCSA, ACLSS, ACSLS, ACSSL, ALCSS, ALSCS, ALSSC, ASSLC, ASSCL, ASCLS, ASLCS, ASLSC, ASCSL, SCLAS, SCALS, SCSAL, SCSLA, SCLSA, SCASL, SLCAS, SLCSA, SLACS, SLASC, SLSAC, SLSCA, SACLS, SACSL, SALCS, SALSC, SASLC, SASCL, SSACL, SSLAC, SSLCA, SSCLA, SSCAL.

Number of possible arrangements is 60

Answers to Exercise 3 Page 292

1. 5040 2. 26! 3. 1260

Activity 4 Page 292

Materials

Exercise book, pens

Methodology

Facilitate learners in Group work, then questioning.

Answers

• There are 24 different ways.

Answers to Exercise 4 Page 294

1. 24 2. 10!

Activity 5 Page 294

Materials

Exercise book, pens

Methodology

Facilitate learners in Group work, then questioning.

Answers

• You must pick one or the other but not both

Answers to Exercise 5 Page 297

2. 4 3. 336

Activity 6 Page 298

Materials

Exercise book, pens

Methodology

Facilitate learners in Group work, then questioning.

Answers

- Selection: NOW, permutations: NOW, NWO, ONW, OWN, WNO, WON
- Selection: KOW, permutations: KOW, KWO, OKW, OWK, WKO, WOK
- Selection: KNW, permutations: KNW, KWN, NKW, NWK, WKN, WNK
- Selection: KNO, permutations: KNO, KON, NKO, NOK, OKN, ONK
 In total, there are 24 possible permutations.

Answers to Exerc	300		
1. $^{7}P_{4} = 840$	2. 22	3. $^{7}P_{5}$	4. $^{26}P_{10}$

2 Combinations

Activity 7 Page 301

Materials

Exercise book, pens

Methodology

Facilitate learners in Group work, then questioning.

Answers

• There are 18 groups

Answers to Exercise 7 Page 304

1. ${}^{10}C_4 \times {}^{12}C_2$ 2. ${}^{9}C_4 \times {}^{10}C_5$

Activity 8 Page 305

Materials

Exercise book and pens

Methodology

Facilitate learners in Group work, then questioning.

Answers

$$(a+b)^{2} = a^{2} + 2ab + b^{2}$$

$$(a+b)^{3} = a^{3} + 3a^{2}b + 3ab^{2} + b^{3}$$

$$(a+b)^{4} = a^{4} + 4a^{3}b + 6a^{2}b^{2} + 4ab^{3} + b^{4}$$

$$(a+b)^{5} = a^{5} + 5a^{4}b + 10a^{3}b^{2} + 10a^{2}b^{3} + 5ab^{4} + b^{5}$$

Power	Coeffici	ent of pow	Binomial expression			
0	1		$(a+b)^0$			
1	1	1				$(a+b)^{1}$
2	1	2	1			$(a+b)^2$
3	1	3	3	1		$(a+b)^3$
4	1	4	6	4	1	$(a+b)^4$

Answers to Exercise 8 Page 309

4.
$$x^7 + 28x^6 + 336x^5 + 2240x^4 + 8960x^3 + 21504x^2 + 28672x + 16384$$

5. $8x^3 - 36x^2 + 54x - 27$

3 Concepts of probability

Activity 9 Page 310

Materials

Exercise books and pens

Methodology

Facilitate learners in Group work, then questioning.

2. d

Answers

Answers to Exercise 9 Page 315

3. d

- 4. a) Exhaustive: $X \cup Y \cup Z = \Omega$
 - b) Exhaustive: $X \cup Y \cup Z = \Omega$
 - c) Exhaustive: $X \cup Y \cup Z = \Omega$

4 Properties and formulas

Activity 10 Page 316

Materials

Exercise books and pens

Methodology

Facilitate learners in Group work, then questioning.

 $\frac{7}{11}$

Answers

a) 11 b) 4,
$$\frac{4}{11}$$
 c) 7,
d) (i) Empty set
(ii) $\{O, A, I, I, P, R, B, B, L, T, Y\}$
(iii) $\{P, R, B, B, L, T, Y\}$
(iv) $\{O, A, I, I\}$

Answers to Exe	ercise 10 Page 318	
1. a) $\frac{2}{11}$	b) $\frac{2}{11}$	
2. a) $\frac{13}{19}$	b) $\frac{3}{19}$	c) $\frac{3}{19}$

Activity 11 Page 319

Materials

Exercise books, pens and calculator

Methodology

Facilitate learners in Group work, then questioning.

Answers

a)
$$\frac{2}{3}$$
 b) $\frac{2}{3}$
The two results are the same.

```
Answers to Exercise 11 Page 321
```

1.
$$\frac{5}{6}$$
 2. $\frac{1}{2}$

Activity 12 Page 321

Materials

Exercise books and pens

Methodology

Facilitate learners in Group work, then questioning.

Answers				
a) $\frac{1}{3}$	b) $\frac{2}{3}$	c) O	d) 1	e) 1
Answers to E	Exercise 12 Pag	ge 323		
1. $\frac{8}{15}$	2. $\frac{11}{30}$			

Activity 13 Page 323

Materials

Exercise books and pens

Methodology

Facilitate learners in Group work, then questioning.

Answers		
a) 1	b) 1	
The two	results are the same	
Answers	to Exercise 13 Page 325	

Answers to revision exercise Page 328				
1. a) 144	b) 72			
2. 216, 72, 108	3. 18	4. 10!		
5. 8!	6. 24			
7. a) 210	b) $\frac{1}{110}$	c) 600 d) 81		
8. a) <i>n</i> -1	b) $(n+2)(n+1)$	c) $n(n^2+3n+1)$		
9. 5040	10.168			
11. a. 240	b) 600			
12. a. 81	b) 256			
13. 36	14.2522520			
15. 151	a) 73	b) 78		
c) 13	d) 138			
16. a) 462	b) 56	c) 20		
17. 1260				
18. a) 5	b) 85	c) 365		
19. a) 126	b) 280			
20. 480, 172800, 462, 425				
21. a) $27 + 27x + 9x^{2} + x^{3}$ b) $125 + 150x + 60x^{2} + 8x^{3}$ c) $16 + 32x + 24x^{2} + 8x^{3} + x^{4}$ d) $16 - 32x + 24x^{2} - 8x^{3} + x^{4}$ e) $32y^{5} + 80y^{4}x + 80y^{3}x^{2} + 40y^{2}x^{3} + 10yx^{4} + x^{5}$ f) $32x^{5} - 240x^{4}y + 720x^{3}y^{2} - 1080x^{2}y^{3} + 810xy^{4} - 243y^{5}$ g) $x^{4} - 4x^{2} + 6 - \frac{4}{x^{2}} + \frac{1}{x^{4}}$ h) $x^{5} - 10x^{3} + 40x - \frac{80}{x} + \frac{80}{x^{3}} - \frac{32}{x^{5}}$				
22. $1+12x+66x^2+220x^3$ 23. $64x^5+160x^{-1}+20x^{-7}$				

25. 2 24. 0, 1 (trivial) and 6 27. $a^{10} - 30a^9x + 405a^8x^2 - 3240a^7x^3$ 26. 30.43168 28. $1+10x+\frac{95}{2}x^2+\frac{285}{2}x^3+\frac{4845}{16}x^4$ 29. 16, $\frac{1}{2}$ 30. a) ${}^{10}C_5 \times 3^5$ b) ${}^{12}C_8 \times 4^{10}$ c) ${}^{6}C_4 \times 3^2 \times 2^4$ d) $2^4 (2 \times {}^{10}C_5 + {}^{10}C_6)$ 31. a) 1.0937 b) 0.9860837 c) 0.9044 d) 973.9 32. a) 0.97980 b) 10.1980 c) 2.0199 d) 1.01943 e) 2.05828 33. $1 - \frac{3}{2}x + \frac{15}{8}x^2 - \frac{51}{16}x^3, |x| < \frac{1}{2}$ 34. 2, -9, 29, -82 35. a) ${}^{8}C_{3} \times 5^{5} \times 3^{3}$ b) $-{}^{7}C_{3} \times 7^{4} \times 2^{3}$ b) -590625 c) -720 d) -448 36. a) 560 e) 1966080 f) $-\frac{7}{144}$ 37. $\pm \frac{2}{2}$ 38. ${}^{12}C_8 \times 4^4 \times x^8$ 39. -20 40. $\frac{3}{2}, \frac{1}{2}, \frac{1970}{1303}$ 41. All of above 42. Landing on red 43. Choose a letter at random from the word SCHOOL 44. Choosing a yellow jelly bean 45. Landing on a number less than 8 48. $\frac{1}{3}$ 49. $\frac{21}{46}$ 46. $\frac{9}{20}$ 47. $\frac{10}{21}$ 50. $\frac{1}{221}$ 51. $\frac{3}{13}$ 52. a) 0.5 b) 0.14 c) 0.07 d) 0.43 53. a) $\frac{1}{6}$ b) $\frac{5}{126}$